

District Report Card 2018 - 2019

For more detailed information, please visit https://msrc.mdek12.org.



Senatobia Municipal School District

Senatobia, MS



104 McKie Street Senatobia, MS 38668



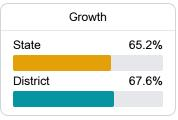
Chris Fleming cfleming@senatobia.k12.ms.us

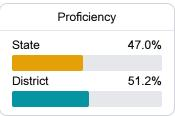
School Accountability Grade Components

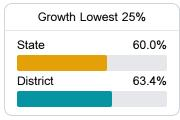
Mississippi's accountability system assigns "A" through "F" letter grades for schools and districts. Grades are based on student achievement, student growth, student participation in testing, and other academic measures.

Math

Measurements of student performance on the statewide math assessment.

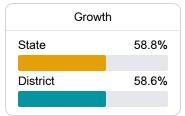


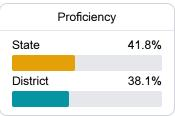




English

Measurements of student performance on the statewide English language arts (ELA) assessment.

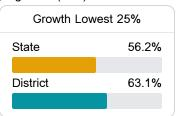




Science Proficiency

56.2%

66.8%

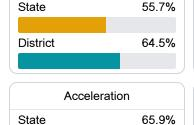


Other Measures

Other measurements of student performance that factor into the accountability grade.

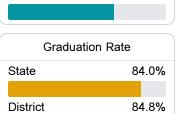
State

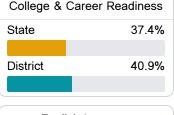
District

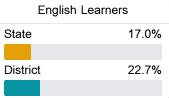


65.6%

US History Proficiency

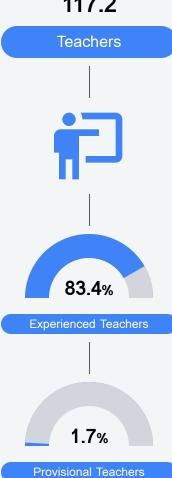


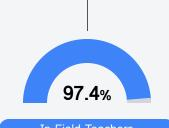






117.2





In-Field Teachers



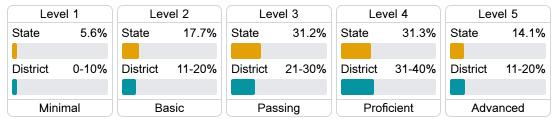
District

Detailed Assessment and Other Data

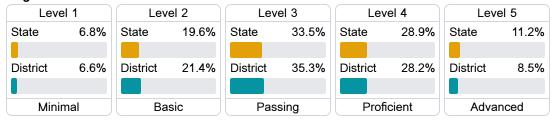
Student Performance

The following information shows each level of student performance on statewide assessments.

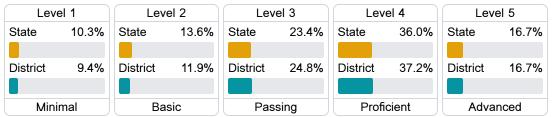
Math



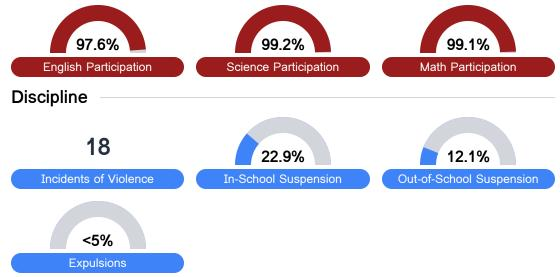
English



Science



Student Assessment Participation



^{*} Source: 2017-2018 Civil Rights Data Collection







36.4%

Advanced Course Participation

