

# District Report Card 2018 - 2019

For more detailed information, please visit <a href="https://msrc.mdek12.org">https://msrc.mdek12.org</a>.



# Stone County School District Wiggins, MS



214 Critz Street Wiggins, MS 39577



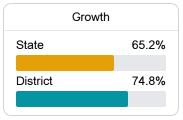
Inita Owen iowen@stoneschools.org

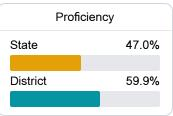
# School Accountability Grade Components

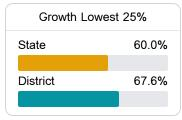
Mississippi's accountability system assigns "A" through "F" letter grades for schools and districts. Grades are based on student achievement, student growth, student participation in testing, and other academic measures.

#### Math

Measurements of student performance on the statewide math assessment.

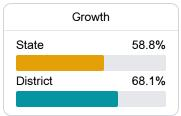


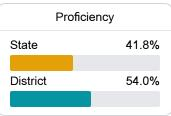




#### **English**

Measurements of student performance on the statewide English language arts (ELA) assessment.

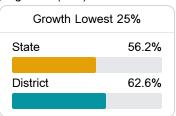




Science Proficiency

56.2%

70.8%

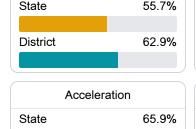


#### Other Measures

Other measurements of student performance that factor into the accountability grade.

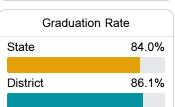
State

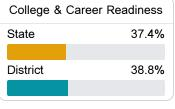
District




75.5%

**US History Proficiency** 

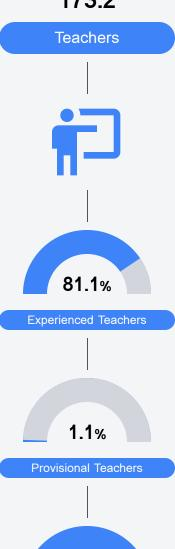








173.2



98.0%

In-Field Teachers



District

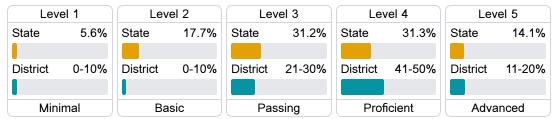
# **Stone County School District**

### **Detailed Assessment and Other Data**

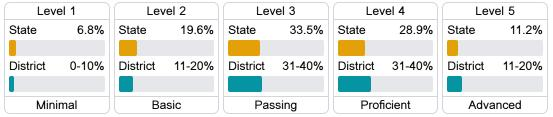
#### Student Performance

The following information shows each level of student performance on statewide assessments.

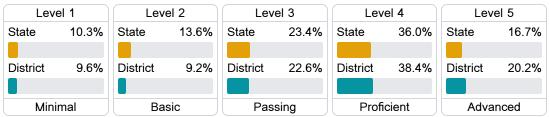
#### Math



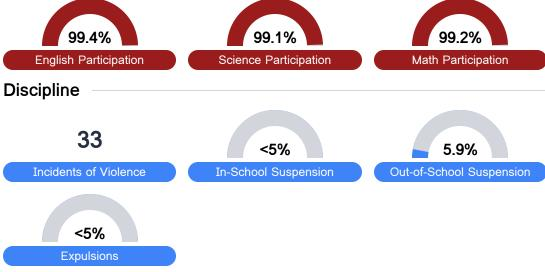
#### **English**



#### Science



## Student Assessment Participation



<sup>\*</sup> Source: 2017-2018 Civil Rights Data Collection

## Other Data



Chronic Absenteeism



\$8,374.27

Per-Pupil Expenditure



66.7%

Post-Secondary Enrollment



48.8%

Advanced Course Participation

