

## **B** Smith County School District Raleigh, MS

212 SYLVARENA AVENUE SUITE C P.O.  
Box 308  
Raleigh, MS 39153

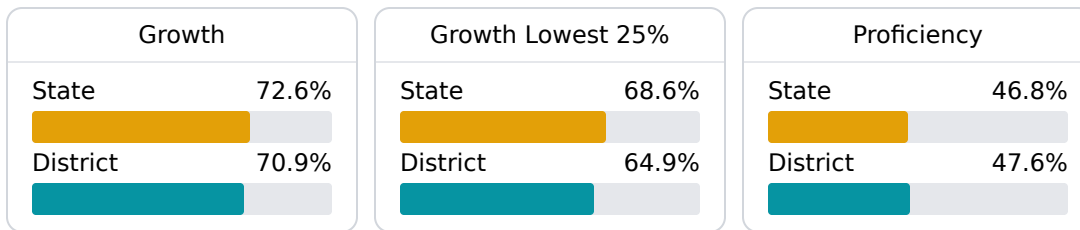
 Nick Hillman  
[nick.hillman@smithcountyschools.net](mailto:nick.hillman@smithcountyschools.net)

### School Accountability Grade Components

Mississippi's accountability system assigns "A" through "F" letter grades for schools and districts. Grades are based on student achievement, student growth, student participation in testing, and other academic measures. COVID - 19 pandemic disruptions continue to be reflected in 2021 - 2022 accountability data, particularly growth data.

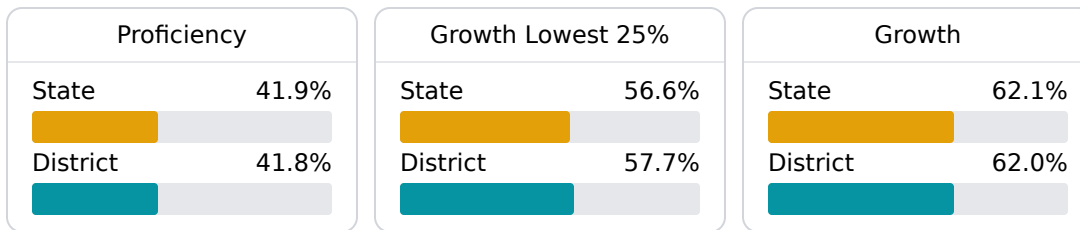
#### Math

Measurements of student performance on the statewide math assessment.



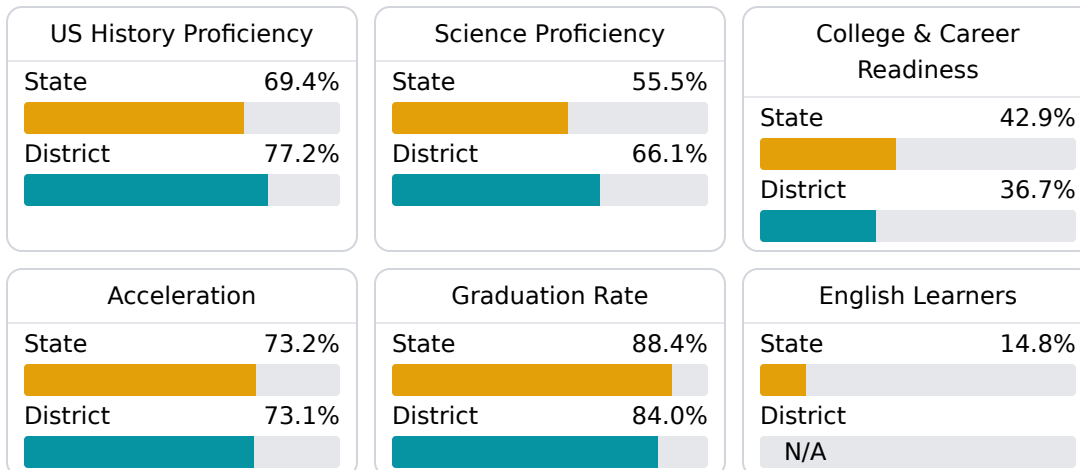
#### English

Measurements of student performance on the statewide English language arts (ELA) assessment.



#### Other Measures

Other measurements of student performance that factor into the accountability grade.



### Teacher Data

**171.2**

Teachers



**82.0%**

Experienced Teachers

**3.6%**

Provisional Teachers

**97.6%**

In-Field Teachers

## Detailed Assessment and Other Data

### Student Performance

The following information shows each level of student performance on statewide assessments.

#### Math

Level 1	Level 2	Level 3	Level 4	Level 5
State 7.0%	State 19.3%	State 27.3%	State 31.5%	State 15.0%
District 7.4%	District 19.9%	District 26.5%	District 33.1%	District 13.1%
Minimal	Basic	Passing	Proficient	Advanced

#### English

Level 1	Level 2	Level 3	Level 4	Level 5
State 8.6%	State 18.9%	State 31.3%	State 29.1%	State 12.1%
District 5.8%	District 18.2%	District 35.0%	District 29.9%	District 11.1%
Minimal	Basic	Passing	Proficient	Advanced

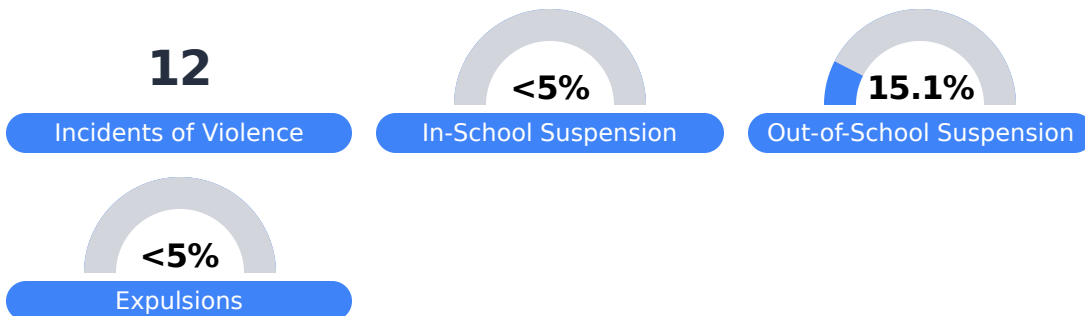
#### Science

Level 1	Level 2	Level 3	Level 4	Level 5
State 11.0%	State 12.4%	State 22.5%	State 34.7%	State 19.4%
District 5.3%	District 9.1%	District 21.3%	District 38.3%	District 26.0%
Minimal	Basic	Passing	Proficient	Advanced

## Student Assessment Participation



## Discipline



## Other Data



**15.9%**

Chronic Absenteeism



**\$9,204.65**

Per-Pupil Expenditure



**68.3%**

Post-Secondary Enrollment



**62.9%**

Advanced Course Participation