

District Report Card 2020 - 2021

For more detailed information, please visit https://msrc.mdek12.org.





110 Commerce Loop Forest, MS 39074



Alan Lumpkin alumpkin@scott.k12.ms.us

College & Career Readiness

State

District

34.3%

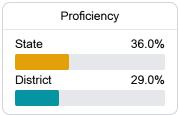
27.5%

School Accountability Grade Components

Mississippi's accountability system assigns "A" through "F" letter grades for schools and districts. Grades are based on student achievement, student growth, student participation in testing, and other academic measures. COVID - 19 pandemic disruptions continue to be reflected in 2021 - 2022 accountability data, particularly growth data.

Math

Measurements of student performance on the statewide math assessment.



English

Measurements of student performance on the statewide English language arts (ELA) assessment.

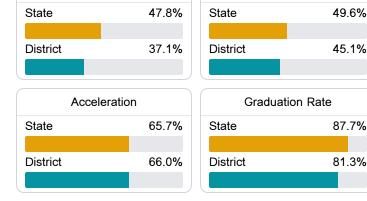
Science Proficiency

| Pro | ficiency |
|----------|----------|
| State | 35.0% |
| District | 28.0% |
| | |

US History Proficiency

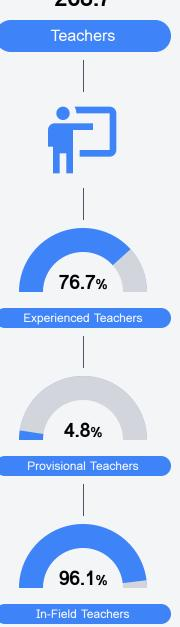
Other Measures

Other measurements of student performance that factor into the accountability grade.





268.7





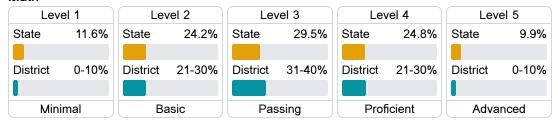
Scott County School District

Detailed Assessment and Other Data

Student Performance

The following information shows each level of student performance on statewide assessments.

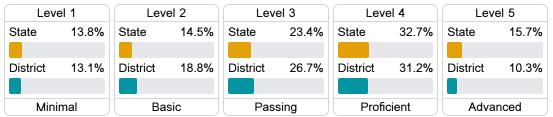
Math



English

| Level 1 | | Level 2 | | Level 3 | | Level 4 | | Level 5 | |
|----------|-------|----------|-------|----------|-------|------------|-------|----------|------|
| State | 10.8% | State | 23.1% | State | 31.8% | State | 24.6% | State | 9.7% |
| | | | | | | | | | |
| District | 11.6% | District | 27.0% | District | 35.9% | District | 20.4% | District | 5.1% |
| | | | | | | | | | |
| Minimal | | Basic | | Passing | | Proficient | | Advanced | |

Science

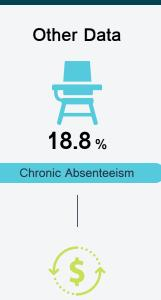


Student Assessment Participation





^{*} Source: 2017-2018 Civil Rights Data Collection



\$8,946.34





Post-Secondary Enrollment



45.3%

Advanced Course Participation

