

# District Report Card 2020 - 2021

For more detailed information, please visit <a href="https://msrc.mdek12.org">https://msrc.mdek12.org</a>.



# Quitman County School District Marks, MS



1362 MARTIN L. KING DRIVE Marks, MS 38646



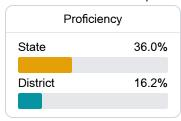
FREDRICK ROBINSON fredrickrobinson@qcsd.k12.ms.us

# School Accountability Grade Components

Mississippi's accountability system assigns "A" through "F" letter grades for schools and districts. Grades are based on student achievement, student growth, student participation in testing, and other academic measures. COVID - 19 pandemic disruptions continue to be reflected in 2021 - 2022 accountability data, particularly growth data.

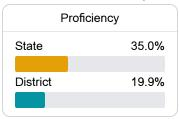
## Math

Measurements of student performance on the statewide math assessment.



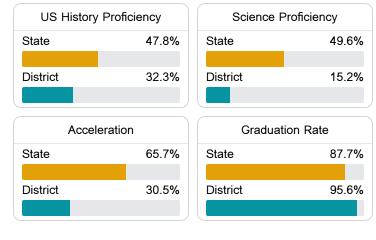
#### **English**

Measurements of student performance on the statewide English language arts (ELA) assessment.



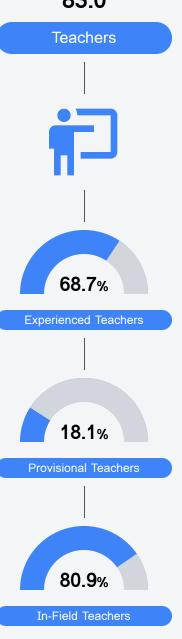
#### Other Measures

Other measurements of student performance that factor into the accountability grade.





83.0





College & Career Readiness

State

District

34.3%

7.5%

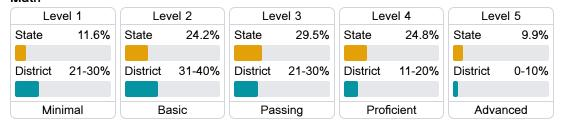
# **Quitman County School District**

## **Detailed Assessment and Other Data**

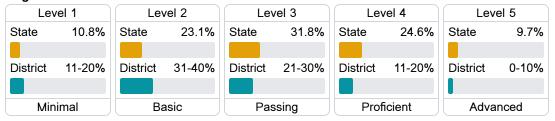
#### Student Performance

The following information shows each level of student performance on statewide assessments.

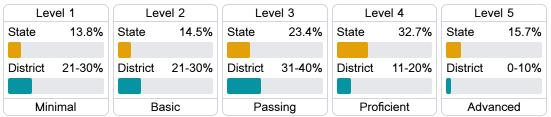
#### Math



#### **English**



#### Science



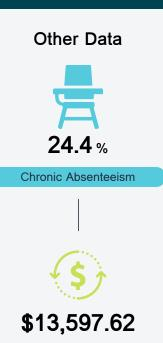
## Student Assessment Participation



#### Discipline



<sup>\*</sup> Source: 2017-2018 Civil Rights Data Collection





Per-Pupil Expenditure

Post-Secondary Enrollment



29.9%

Advanced Course Participation

