

District Report Card 2022 - 2023

For more detailed information, please visit https://msrc.mdek12.org.



Prentiss County School District Booneville, MS



105 North College Street Booneville, MS 38829



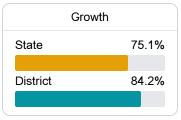
Nickey Marshall nmarshall@pcsdk12.com

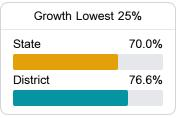
School Accountability Grade Components

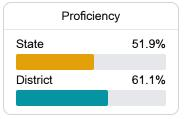
Mississippi's accountability system assigns "A" through "F" letter grades for schools and districts. Grades are based on student achievement, student growth, student participation in testing, and other academic measures.

Math

Measurements of student performance on the statewide math assessment.



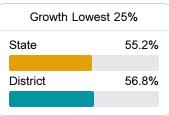




English

Measurements of student performance on the statewide English language arts (ELA) assessment.

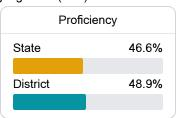




Science Proficiency

58.6%

68.2%



Other Measures

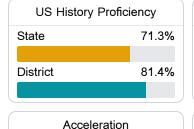
Other measurements of student performance that factor into the accountability grade.

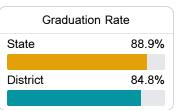
State

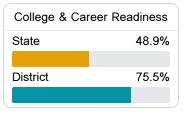
District

73.5%

82.2%



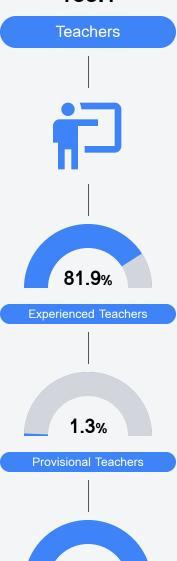








188.1



97.9%

In-Field Teachers



State

District

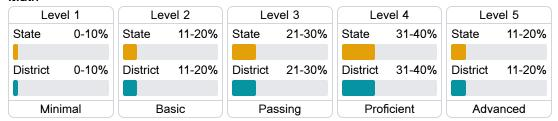
Prentiss County School District

Detailed Assessment and Other Data

Student Performance

The following information shows each level of student performance on statewide assessments.

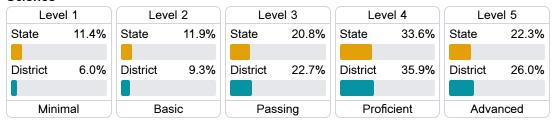
Math



English

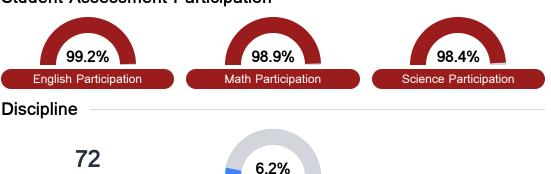
| Level 1 | | Level 2 | | Level 3 | | Level 4 | | Level 5 | |
|----------|------|----------|-------|----------|-------|------------|-------|----------|-------|
| State | 8.3% | State | 17.0% | State | 29.7% | State | 29.3% | State | 15.7% |
| | | | | | | | | | |
| District | 6.2% | District | 15.5% | District | 31.4% | District | 32.8% | District | 14.1% |
| | | | | | | | | | |
| Minimal | | Basic | | Passing | | Proficient | | Advanced | |

Science



Student Assessment Participation

Incidents of Violence



Out-of-School Suspension

Other Data



Chronic Absenteeism



\$11,325.10

Per-Pupil Expenditure



58.9%

Post-Secondary Enrollment



61.6%

Advanced Course Participation