

District Report Card 2021 - 2022

For more detailed information, please visit https://msrc.mdek12.org.



Pontotoc City School District Pontotoc, MS



140 Education Drive Pontotoc, MS 38863



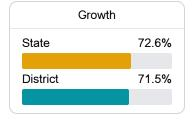
Phil Webb pwebb@pontotoc.k12.ms.us

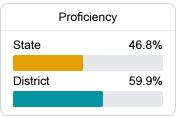
School Accountability Grade Components

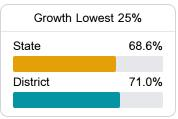
Mississippi's accountability system assigns "A" through "F" letter grades for schools and districts. Grades are based on student achievement, student growth, student participation in testing, and other academic measures. COVID - 19 pandemic disruptions continue to be reflected in 2021 - 2022 accountability data, particularly growth data.

Math

Measurements of student performance on the statewide math assessment.

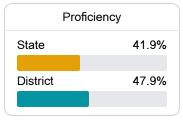


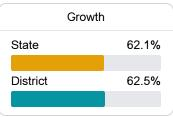


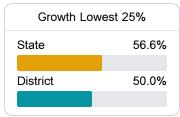


English

Measurements of student performance on the statewide English language arts (ELA) assessment.

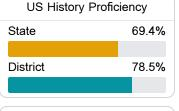


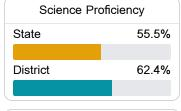


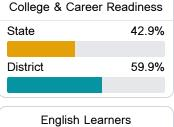


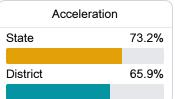
Other Measures

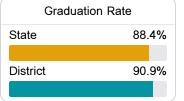
Other measurements of student performance that factor into the accountability grade.

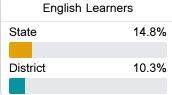






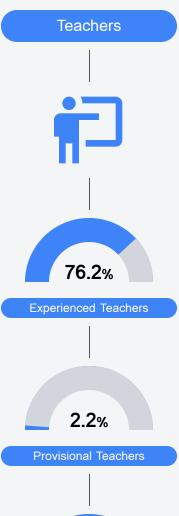


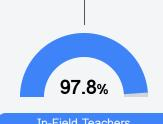




Teacher Data

179.4





In-Field Teachers



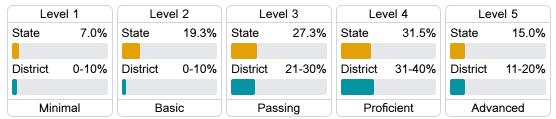
Pontotoc City School District

Detailed Assessment and Other Data

Student Performance

The following information shows each level of student performance on statewide assessments.

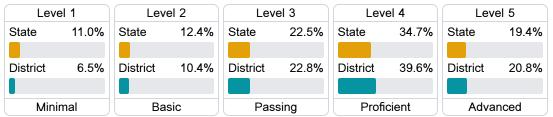
Math



English

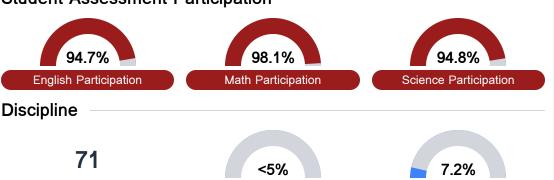
Level 1		Level 2		Level 3		Level 4		Level 5	
State	8.6%	State	18.9%	State	31.3%	State	29.1%	State	12.1%
District	5.8%	District	12.9%	District	34.1%	District	34.0%	District	13.3%
Minimal		Basic		Passing		Proficient		Advanced	

Science

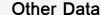


Student Assessment Participation

Incidents of Violence



In-School Suspension





Chronic Absenteeism



\$9,287.51

Per-Pupil Expenditure



76.1%

Post-Secondary Enrollment



60.2%

Advanced Course Participation

Out-of-School Suspension