

## District Report Card 2023 - 2024

For more detailed information, please visit https://msrc.mdek12.org.



# Mccomb School District Mccomb. MS



695 Minnesota Ave Mccomb, MS 39648



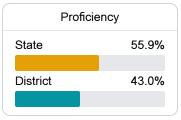
Betty Wilson-McSwain wilsonb@mccomb.k12.ms.us

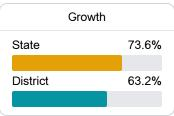
## School Accountability Grade Components

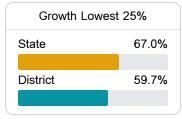
Mississippi's accountability system assigns "A" through "F" letter grades for schools and districts. Grades are based on student achievement, student growth, student participation in testing, and other academic measures.

#### Math

Measurements of student performance on the statewide math assessment.

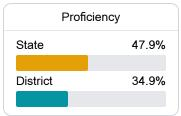






#### **English**

Measurements of student performance on the statewide English language arts (ELA) assessment.

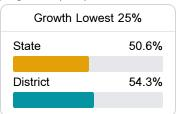




Science Proficiency

63.4%

57.1%

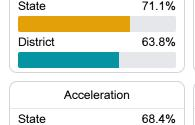


#### Other Measures

Other measurements of student performance that factor into the accountability grade.

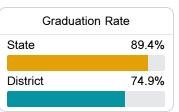
State

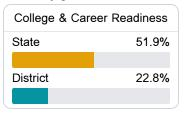
District

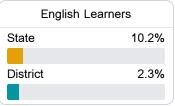


40.9%

**US History Proficiency** 

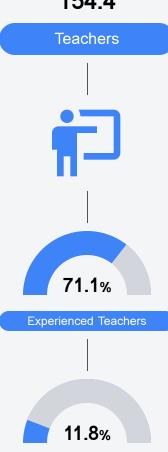


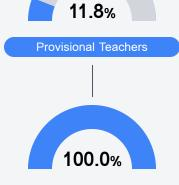






154.4









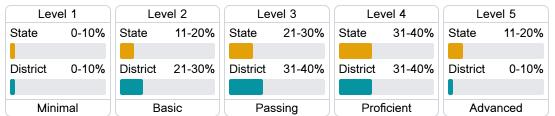
District

## **Detailed Assessment and Other Data**

#### Student Performance

The following information shows each level of student performance on statewide assessments.

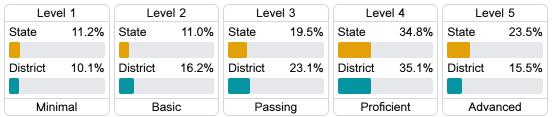
#### Math



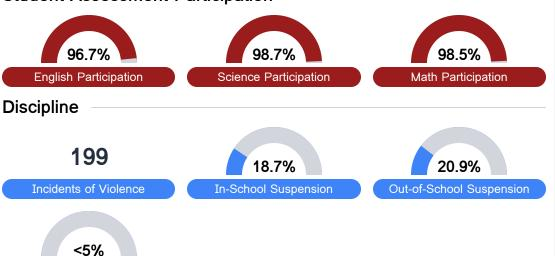
#### **English**

Level 1		Level 2		Level 3		Level 4		Level 5	
State	9.1%	State	17.9%	State	27.3%	State	28.8%	State	16.9%
District	14.0%	District	25.0%	District	29.2%	District	22.4%	District	9.4%
Minimal		Basic		Passing		Proficient		Advanced	

#### Science



### Student Assessment Participation



#### Other Data



Chronic Absenteeism



\$13,578.06

Per-Pupil Expenditure



**54.1** %

Post-Secondary Enrollment



32.0%

Advanced Course Participation

**Expulsions**