

## District Report Card 2020 - 2021

For more detailed information, please visit <a href="https://msrc.mdek12.org">https://msrc.mdek12.org</a>.



# Mccomb School District Mccomb, MS



695 Minnesota Ave Mccomb, MS 39648



Betty Wilson-McSwain wilsonb@mccomb.k12.ms.us

College & Career Readiness

State

District

34.3%

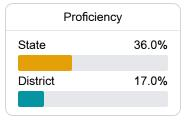
16.7%

### **School Accountability Grade Components**

Mississippi's accountability system assigns "A" through "F" letter grades for schools and districts. Grades are based on student achievement, student growth, student participation in testing, and other academic measures. COVID - 19 pandemic disruptions continue to be reflected in 2021 - 2022 accountability data, particularly growth data.

### Math

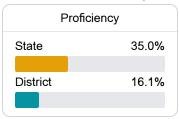
Measurements of student performance on the statewide math assessment.



### **English**

Measurements of student performance on the statewide English language arts (ELA) assessment.

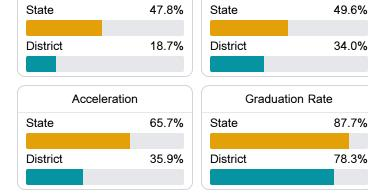
Science Proficiency



**US History Proficiency** 

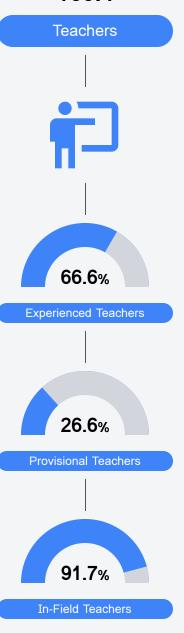
### Other Measures

Other measurements of student performance that factor into the accountability grade.





160.4



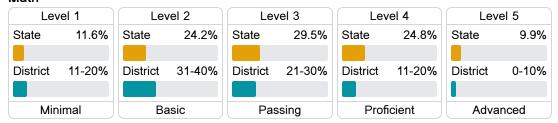


### **Detailed Assessment and Other Data**

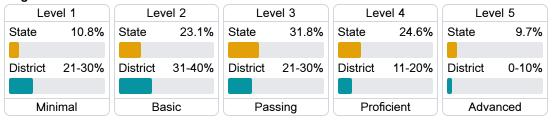
### Student Performance

The following information shows each level of student performance on statewide assessments.

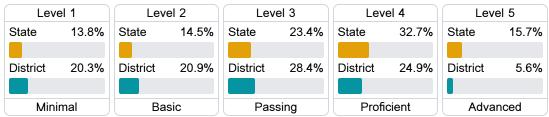
### Math



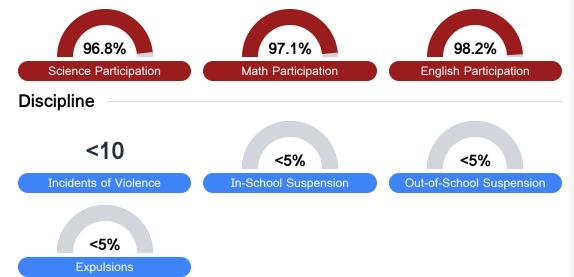
### **English**



### Science



### Student Assessment Participation



<sup>\*</sup> Source: 2017-2018 Civil Rights Data Collection

# Other Data 51.0 % Chronic Absenteeism \$11,744.82 Per-Pupil Expenditure



Post-Secondary Enrollment



30.4%

Advanced Course Participation

