

District Report Card 2020 - 2021

For more detailed information, please visit https://msrc.mdek12.org.



South Pike School District Magnolia, MS



250 West Bay Street Magnolia, MS 39652



Dr. Angela Lowery alowery@southpike.org

College & Career Readiness

34.3%

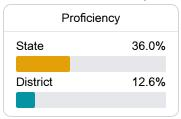
13.9%

School Accountability Grade Components

Mississippi's accountability system assigns "A" through "F" letter grades for schools and districts. Grades are based on student achievement, student growth, student participation in testing, and other academic measures. COVID - 19 pandemic disruptions continue to be reflected in 2021 - 2022 accountability data, particularly growth data.

Math

Measurements of student performance on the statewide math assessment.



English

Measurements of student performance on the statewide English language arts (ELA) assessment.

Science Proficiency

49.6%

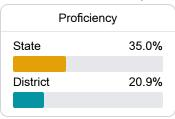
21.7%

87.7%

89.4%

State

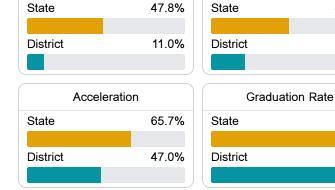
District

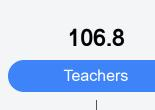


US History Proficiency

Other Measures

Other measurements of student performance that factor into the accountability grade.

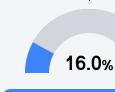


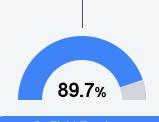


Teacher Data









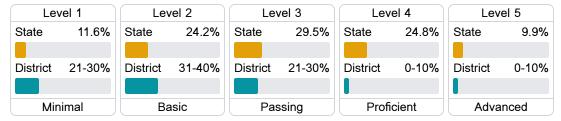
Provisional Teachers

Detailed Assessment and Other Data

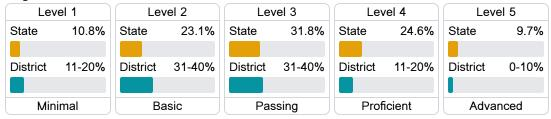
Student Performance

The following information shows each level of student performance on statewide assessments.

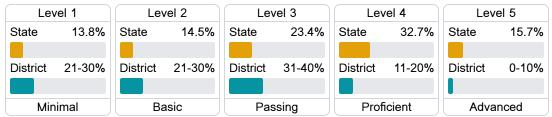
Math



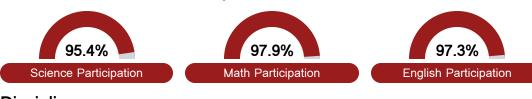
English



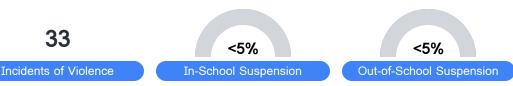
Science



Student Assessment Participation







^{*} Source: 2017-2018 Civil Rights Data Collection

Other Data 12.1 %





\$10,575.89

Per-Pupil Expenditure



Post-Secondary Enrollment



36.0%

Advanced Course Participation

