

District Report Card 2023 - 2024

For more detailed information, please visit https://msrc.mdek12.org.



North Pike School District Summit. MS



1036 Jaguar Trail Summit, MS 39666



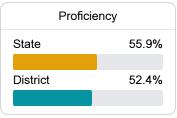
Jay Smith jay.smith@npsd.k12.ms.us

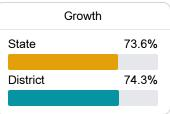
School Accountability Grade Components

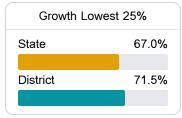
Mississippi's accountability system assigns "A" through "F" letter grades for schools and districts. Grades are based on student achievement, student growth, student participation in testing, and other academic measures.

Math

Measurements of student performance on the statewide math assessment.



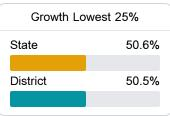




English

Measurements of student performance on the statewide English language arts (ELA) assessment.

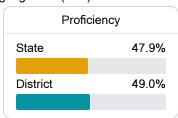




Science Proficiency

63.4%

60.8%

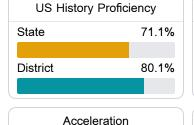


Other Measures

Other measurements of student performance that factor into the accountability grade.

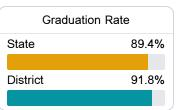
State

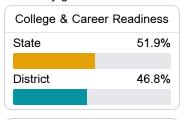
District



68.4%

66.8%

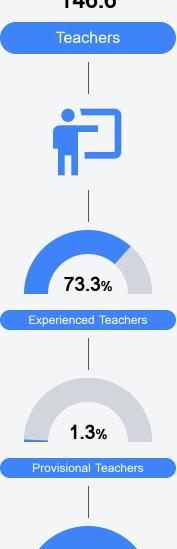








146.6



99.1%

In-Field Teachers



State

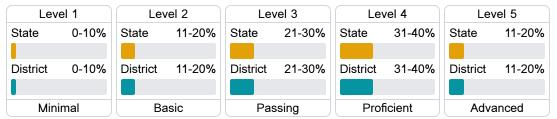
District

Detailed Assessment and Other Data

Student Performance

The following information shows each level of student performance on statewide assessments.

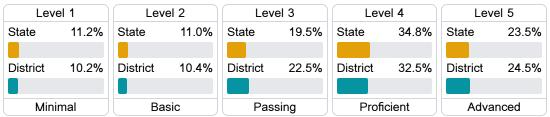
Math



English

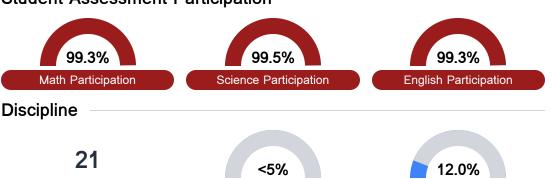
Level 1		Level 2		Level 3		Level 4		Level 5	
State	9.1%	State	17.9%	State	27.3%	State	28.8%	State	16.9%
District	8.4%	District	17.9%	District	26.5%	District	28.3%	District	19.0%
Minimal		Basic		Passing		Proficient		Advanced	

Science



Student Assessment Participation

Incidents of Violence



In-School Suspension

Other Data



Chronic Absenteeism



\$10,826.68

Per-Pupil Expenditure



60.8%

Post-Secondary Enrollment



45.0%

Advanced Course Participation

Out-of-School Suspension