

District Report Card 2022 - 2023

For more detailed information, please visit https://msrc.mdek12.org.



Poplarville Separate School District Poplarville, MS



302 South Julia Street Poplarville, MS 39470



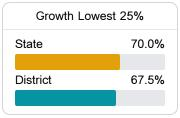
Jonathan Will jonathan.will@poplarvilleschools.org

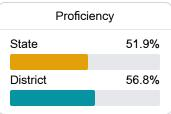
School Accountability Grade Components

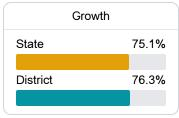
Mississippi's accountability system assigns "A" through "F" letter grades for schools and districts. Grades are based on student achievement, student growth, student participation in testing, and other academic measures.

Math

Measurements of student performance on the statewide math assessment.



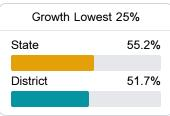


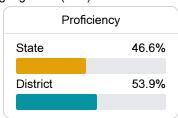


English

Measurements of student performance on the statewide English language arts (ELA) assessment.

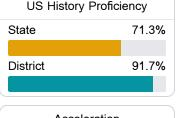


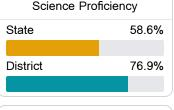


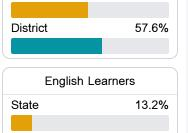


Other Measures

Other measurements of student performance that factor into the accountability grade.







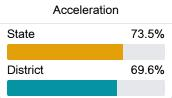
College & Career Readiness

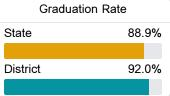
State


District

48.9%

0.0%







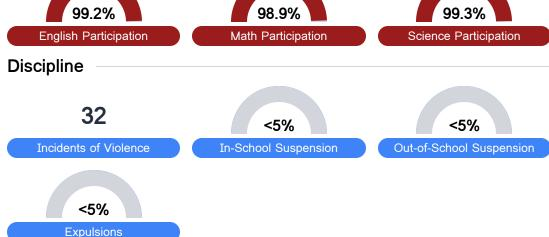
In-Field Teachers

Teacher Data

125.8

Teachers

Detailed Assessment and Other Data Other Data Student Performance The following information shows each level of student performance on statewide assessments. Math Level 1 Level 2 Level 3 Level 4 Level 5 State 0-10% State 11-20% State 21-30% State 31-40% State 11-20% 0-10% District District 11-20% District 21-30% District 31-40% District 11-20% Chronic Absenteeism Minimal Basic Passing Proficient Advanced **English** Level 1 Level 2 Level 3 Level 4 Level 5 State 8.3% State 17.0% State 29.7% State 29.3% State 15.7% District 0-10% District 11-20% District 21-30% District 31-40% District 11-20% \$10,320.23 Minimal Proficient Advanced Basic Passing Per-Pupil Expenditure Science Level 3 Level 4 Level 5 Level 1 Level 2 State 11.4% State State 22.3% 11.9% 20.8% State 33.6% State 0-10% 0-10% 11-20% District 41-50% 31-40% District District District District Minimal **Proficient** Basic Passing Advanced Student Assessment Participation Post-Secondary Enrollment 99.2% 98.9% 99.3%





Advanced Course Participation

