

District Report Card 2021 - 2022

For more detailed information, please visit https://msrc.mdek12.org.



Noxubee County School District Macon, MS



37 Gandy Tindal Rd P O BOX 540 Macon, MS 39341



Washington Cole wcole@ourncsd.org

Teacher Data

88.1

Teachers

65.8%

Experienced Teachers

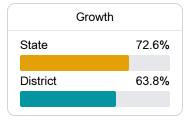
16.5%

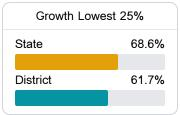
School Accountability Grade Components

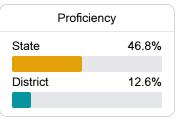
Mississippi's accountability system assigns "A" through "F" letter grades for schools and districts. Grades are based on student achievement, student growth, student participation in testing, and other academic measures. COVID - 19 pandemic disruptions continue to be reflected in 2021 - 2022 accountability data, particularly growth data.

Math

Measurements of student performance on the statewide math assessment.



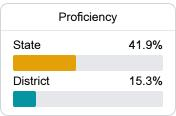


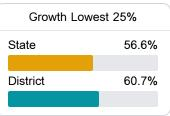


English

State

Measurements of student performance on the statewide English language arts (ELA) assessment.





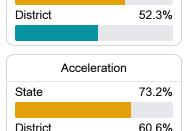


Other Measures

Other measurements of student performance that factor into the accountability grade.

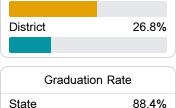
State

District



US History Proficiency

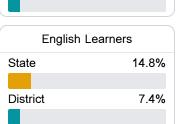
69.4%

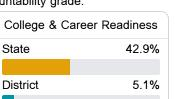


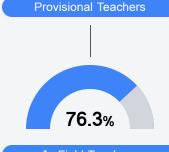
Science Proficiency

55.5%

88.4%









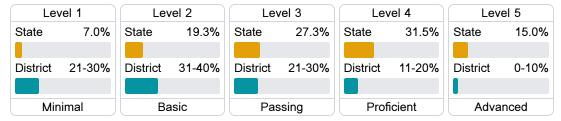
Noxubee County School District

Detailed Assessment and Other Data

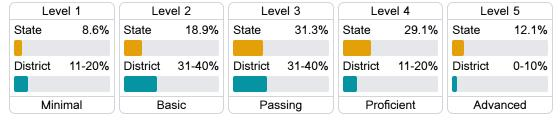
Student Performance

The following information shows each level of student performance on statewide assessments.

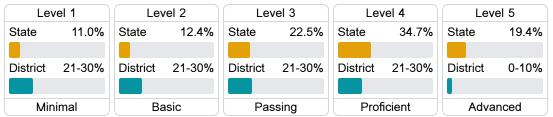
Math



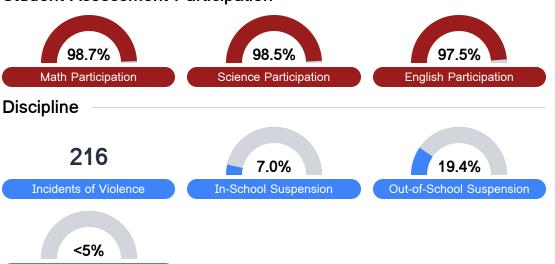
English



Science



Student Assessment Participation



Other Data



Chronic Absenteeism



\$11,198.03

Per-Pupil Expenditure



67.4%

Post-Secondary Enrollment



61.3%

Advanced Course Participation



Expulsions