

# District Report Card 2022 - 2023

For more detailed information, please visit <a href="https://msrc.mdek12.org">https://msrc.mdek12.org</a>.



# Amory School District Amory, MS



124 N. Main St. Amory, MS 38821



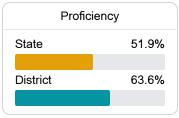
Brian Tyler Jones brjones@amoryschools.com

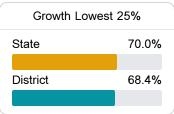
## **School Accountability Grade Components**

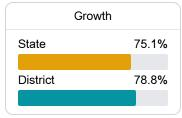
Mississippi's accountability system assigns "A" through "F" letter grades for schools and districts. Grades are based on student achievement, student growth, student participation in testing, and other academic measures.

#### Math

Measurements of student performance on the statewide math assessment.

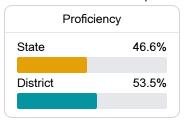


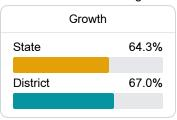




#### **English**

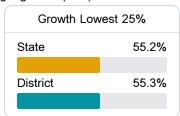
Measurements of student performance on the statewide English language arts (ELA) assessment.





Science Proficiency

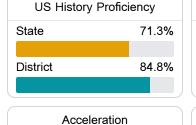
58.6%



#### Other Measures

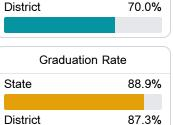
Other measurements of student performance that factor into the accountability grade.

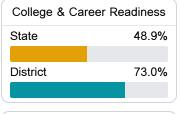
State

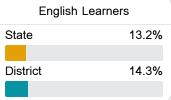


73.5%

75.2%

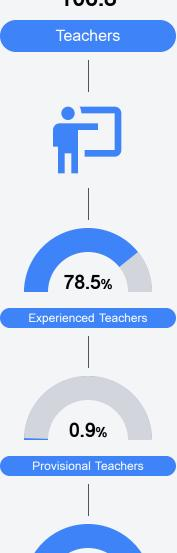








106.8



99.7%

In-Field Teachers



State

District

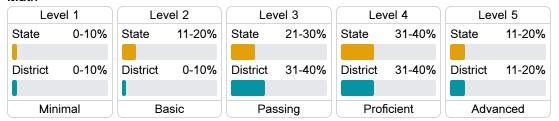
# **Amory School District**

### **Detailed Assessment and Other Data**

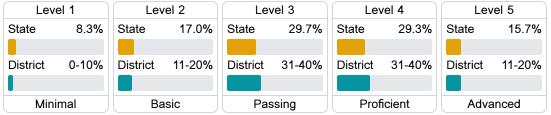
#### Student Performance

The following information shows each level of student performance on statewide assessments.

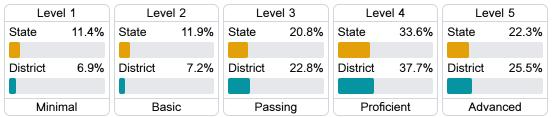
#### Math



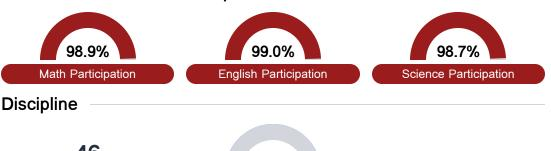
#### **English**



#### Science



## Student Assessment Participation



46 5.4% Incidents of Violence Out-of-School Suspension

Other Data Chronic Absenteeism \$12,111.80 Per-Pupil Expenditure



Post-Secondary Enrollment



**Advanced Course** Participation