

District Report Card 2022 - 2023

For more detailed information, please visit https://msrc.mdek12.org.



Holly Springs School District Holly Springs, MS



840 HIGHWAY 178 EAST Holly Springs, MS 38635



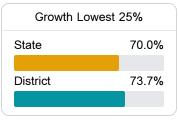
DR. IRENE WALTON TURNAGE iwalton@hssdk12.org

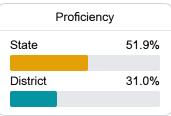
School Accountability Grade Components

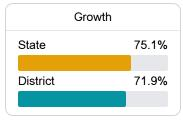
Mississippi's accountability system assigns "A" through "F" letter grades for schools and districts. Grades are based on student achievement, student growth, student participation in testing, and other academic measures.

Math

Measurements of student performance on the statewide math assessment.

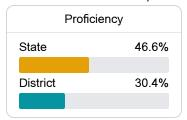






English

Measurements of student performance on the statewide English language arts (ELA) assessment.

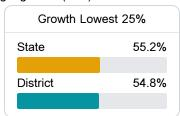




Science Proficiency

58.6%

39.1%

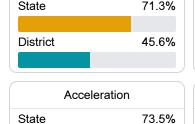


Other Measures

Other measurements of student performance that factor into the accountability grade.

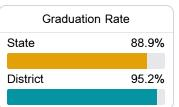
State

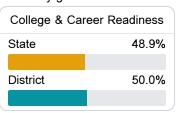
District

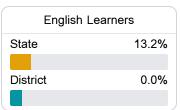


75.6%

US History Proficiency

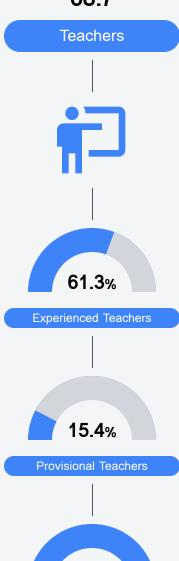








68.7



90.3%

In-Field Teachers



District

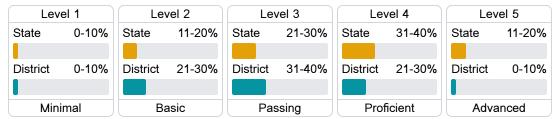
Holly Springs School District

Detailed Assessment and Other Data

Student Performance

The following information shows each level of student performance on statewide assessments.

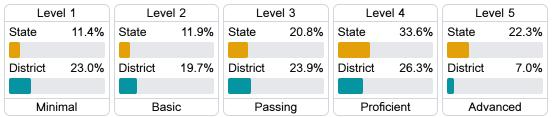
Math



English

Level 1		Level 2		Level 3		Level 4		Level 5	
State	8.3%	State	17.0%	State	29.7%	State	29.3%	State	15.7%
District	11.2%	District	29.0%	District	31.3%	District	22.3%	District	6.2%
Minimal		Basic		Passing		Proficient		Advanced	

Science



Student Assessment Participation

Incidents of Violence



In-School Suspension

Other Data



Chronic Absenteeism



\$14,233.54

Per-Pupil Expenditure



52.5%

Post-Secondary Enrollment



55.1%

Advanced Course Participation

Out-of-School Suspension