

District Report Card 2018 - 2019

For more detailed information, please visit https://msrc.mdek12.org.



Marion County School District

Columbia, MS



1010 Hwy 13 N Columbia, MS 39429



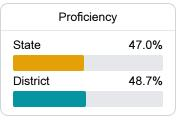
Carl Michael Day cmday@marionk12.org

School Accountability Grade Components

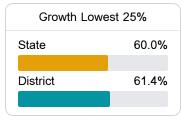
Mississippi's accountability system assigns "A" through "F" letter grades for schools and districts. Grades are based on student achievement, student growth, student participation in testing, and other academic measures.

Math

Measurements of student performance on the statewide math assessment.

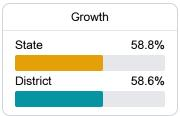


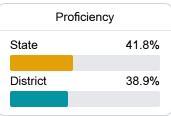




English

Measurements of student performance on the statewide English language arts (ELA) assessment.

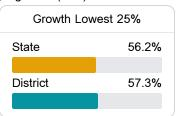




Science Proficiency

56.2%

64.7%



Other Measures

Other measurements of student performance that factor into the accountability grade.

State

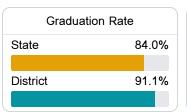
District

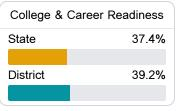
	Accele	eration	
District			41.9%
State			55.7%

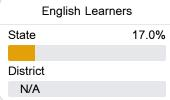
65.9%

71.4%

US History Proficiency

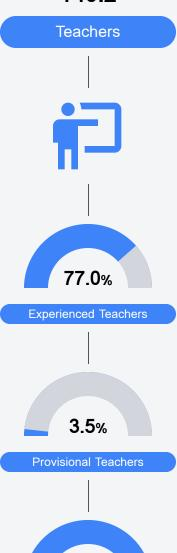






Teacher Data

140.2



96.1%

In-Field Teachers



State

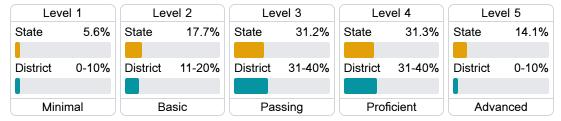
District

Detailed Assessment and Other Data

Student Performance

The following information shows each level of student performance on statewide assessments.

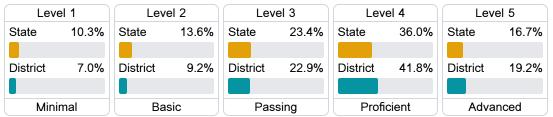
Math



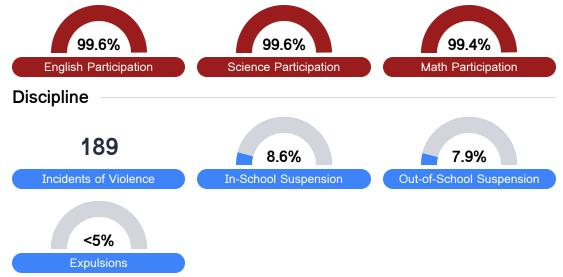
English

Level 1		Level 2		Level 3		Level 4		Level 5	
State	6.8%	State	19.6%	State	33.5%	State	28.9%	State	11.2%
District	6.2%	District	20.6%	District	35.9%	District	29.2%	District	8.2%
Minimal		Basic		Passing		Proficient		Advanced	

Science



Student Assessment Participation



^{*} Source: 2017-2018 Civil Rights Data Collection





Post-Secondary Enrollment



Advanced Course Participation

