

District Report Card 2023 - 2024

For more detailed information, please visit https://msrc.mdek12.org.



Tupelo Public School District



72 South Green Street Tupelo, MS 38804



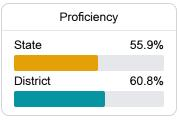
Robert Joseph Picou rjpicou@tupeloschools.com

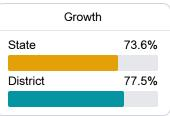
School Accountability Grade Components

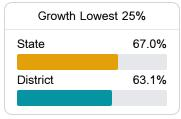
Mississippi's accountability system assigns "A" through "F" letter grades for schools and districts. Grades are based on student achievement, student growth, student participation in testing, and other academic measures.

Math

Measurements of student performance on the statewide math assessment.







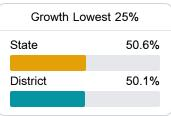
English

State

District

Measurements of student performance on the statewide English language arts (ELA) assessment.

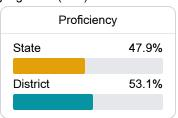




Science Proficiency

63.4%

69.7%



Other Measures

Other measurements of student performance that factor into the accountability grade.

State

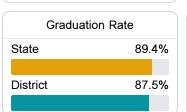
District

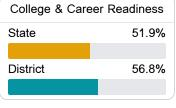
District	73.8%
A I -	
Acceleration	
State	68.4%

US History Proficiency

71.1%

70.1%

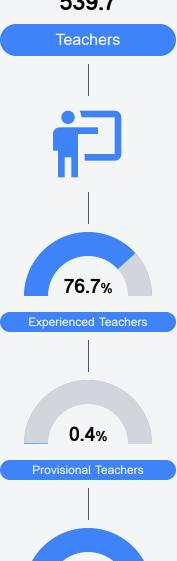








539.7



99.2%

In-Field Teachers



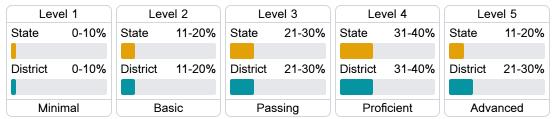
Tupelo Public School District

Detailed Assessment and Other Data

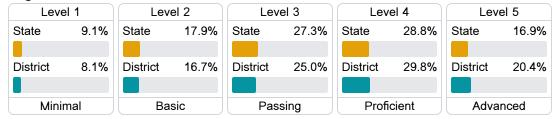
Student Performance

The following information shows each level of student performance on statewide assessments.

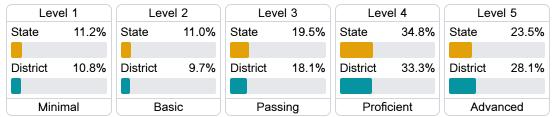
Math



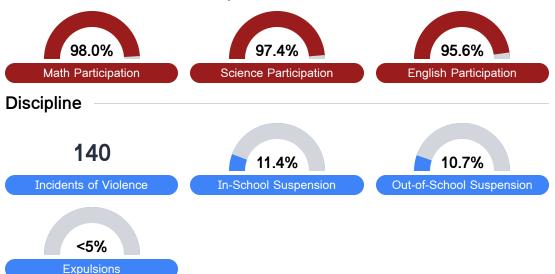
English



Science



Student Assessment Participation



Other Data



Chronic Absenteeism



\$12,273.51

Per-Pupil Expenditure



71.5%

Post-Secondary Enrollment



59.8%

Advanced Course Participation