

District Report Card 2018 - 2019

For more detailed information, please visit https://msrc.mdek12.org.



Tupelo Public School District



72 South Green Street Tupelo, MS 38804



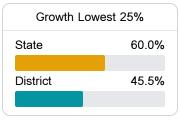
Robert Joseph Picou rjpicou@tupeloschools.com

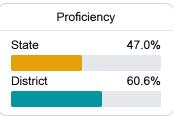
School Accountability Grade Components

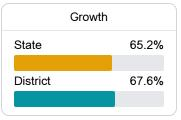
Mississippi's accountability system assigns "A" through "F" letter grades for schools and districts. Grades are based on student achievement, student growth, student participation in testing, and other academic measures.

Math

Measurements of student performance on the statewide math assessment.







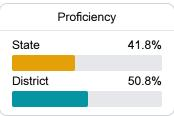
English

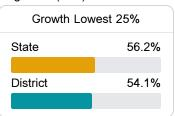
State

District

Measurements of student performance on the statewide English language arts (ELA) assessment.

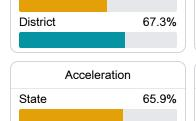






Other Measures

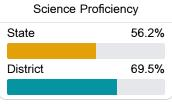
Other measurements of student performance that factor into the accountability grade.



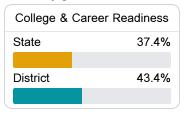
US History Proficiency

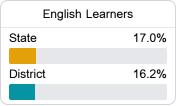
55.7%

65.5%



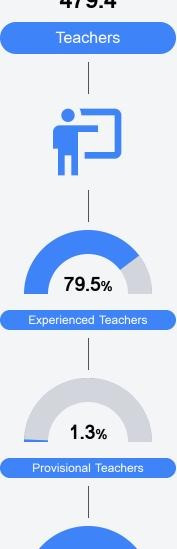
Graduation Rate							
State	84.0%						
District	88.2%						







479.4



99.2%

In-Field Teachers



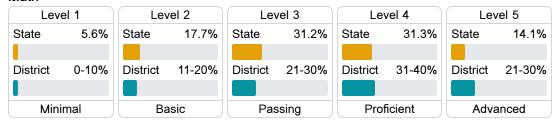
Tupelo Public School District

Detailed Assessment and Other Data

Student Performance

The following information shows each level of student performance on statewide assessments.

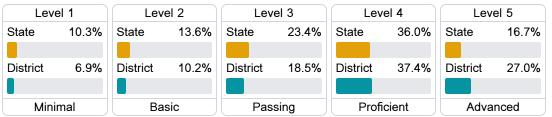
Math



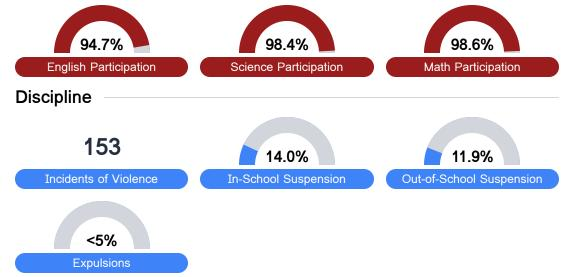
English

Level 1		Level 2		Level 3		Level 4		Level 5	
State	6.8%	State	19.6%	State	33.5%	State	28.9%	State	11.2%
District	0-10%	District	11-20%	District	31-40%	District	31-40%	District	11-20%
Minimal		Basic		Passing		Proficient		Advanced	

Science



Student Assessment Participation



^{*} Source: 2017-2018 Civil Rights Data Collection







Post-Secondary Enrollment



59.8%

Advanced Course Participation

