

District Report Card 2021 - 2022

For more detailed information, please visit https://msrc.mdek12.org.



Lee County School District



1280 College View Drive Tupelo, MS 38804



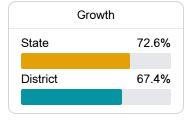
Coke Magee coke.magee@leecountyschools.us

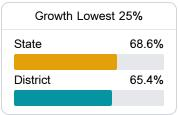
School Accountability Grade Components

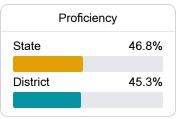
Mississippi's accountability system assigns "A" through "F" letter grades for schools and districts. Grades are based on student achievement, student growth, student participation in testing, and other academic measures. COVID - 19 pandemic disruptions continue to be reflected in 2021 - 2022 accountability data, particularly growth data.

Math

Measurements of student performance on the statewide math assessment.

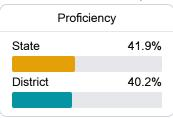


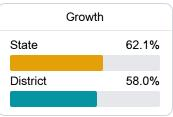




English

Measurements of student performance on the statewide English language arts (ELA) assessment.

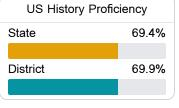


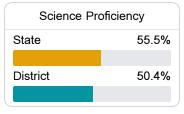




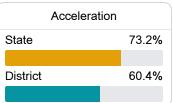
Other Measures

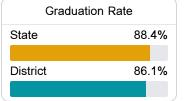
Other measurements of student performance that factor into the accountability grade.





College & Career Readiness	
State	42.9%
District	41.3%
English Le	earners

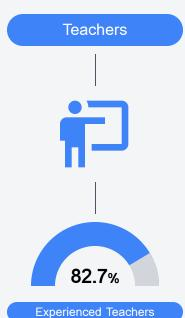


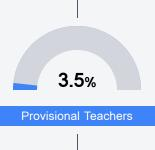


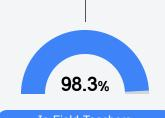


Teacher Data

470.3







In-Field Teachers



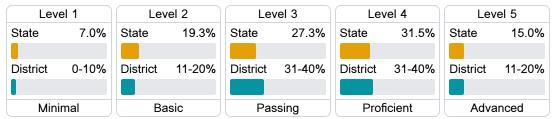
Lee County School District

Detailed Assessment and Other Data

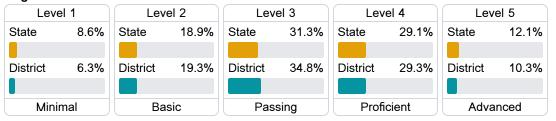
Student Performance

The following information shows each level of student performance on statewide assessments.

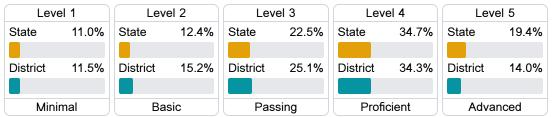
Math



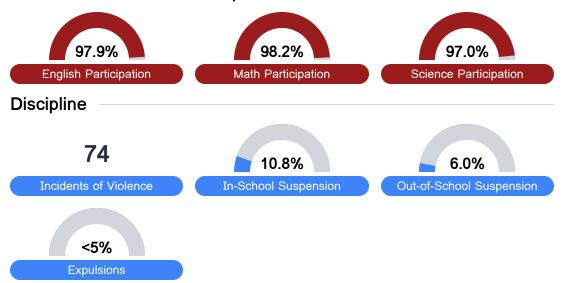
English



Science



Student Assessment Participation



Other Data



Chronic Absenteeism



\$9,966.81

Per-Pupil Expenditure



74.8%

Post-Secondary Enrollment



43.5%

Advanced Course Participation