

District Report Card 2023 - 2024

For more detailed information, please visit https://msrc.mdek12.org.



Lawrence County School District Monticello. MS



346 Thomas E. Jolly Drive Monticello, MS 39654

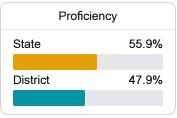


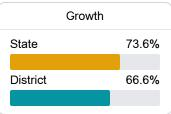
School Accountability Grade Components

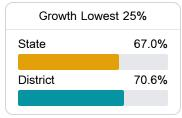
Mississippi's accountability system assigns "A" through "F" letter grades for schools and districts. Grades are based on student achievement, student growth, student participation in testing, and other academic measures.

Math

Measurements of student performance on the statewide math assessment.

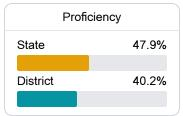






English

Measurements of student performance on the statewide English language arts (ELA) assessment.

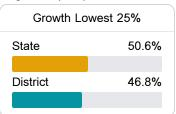




Science Proficiency

63.4%

52.8%

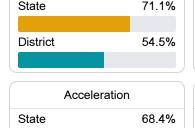


Other Measures

Other measurements of student performance that factor into the accountability grade.

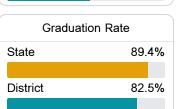
State

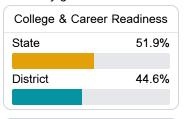
District

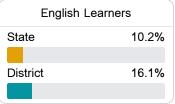


47.1%

US History Proficiency

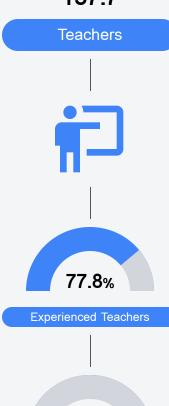


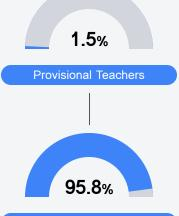






137.7





In-Field Teachers



District

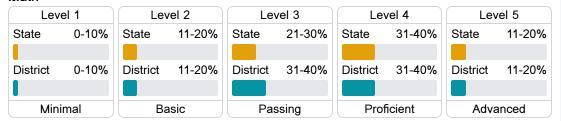
Lawrence County School District

Detailed Assessment and Other Data

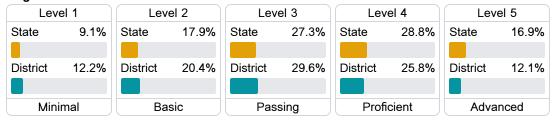
Student Performance

The following information shows each level of student performance on statewide assessments.

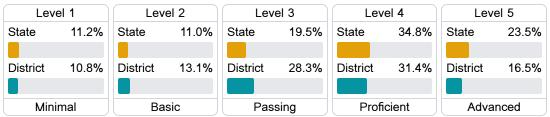
Math




English



Science

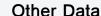


Student Assessment Participation



Discipline







Chronic Absenteeism



\$13,787.12

Per-Pupil Expenditure



Post-Secondary Enrollment



Advanced Course Participation