

# District Report Card 2023 - 2024

For more detailed information, please visit https://msrc.mdek12.org.



# Oxford School District Oxford. MS



200 OUS DRIVE Oxford, MS 38655



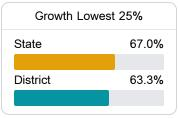
William B. Roberson wbroberson@oxfordsd.org

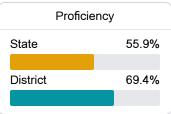
# School Accountability Grade Components

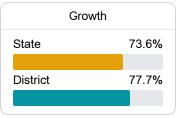
Mississippi's accountability system assigns "A" through "F" letter grades for schools and districts. Grades are based on student achievement, student growth, student participation in testing, and other academic measures.

#### Math

Measurements of student performance on the statewide math assessment.

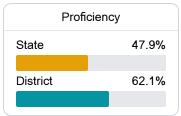


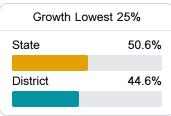




#### **English**

Measurements of student performance on the statewide English language arts (ELA) assessment.

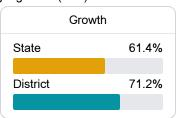




Science Proficiency

63.4%

73.3%

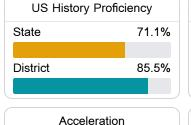


#### Other Measures

Other measurements of student performance that factor into the accountability grade.

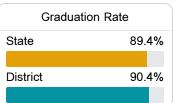
State

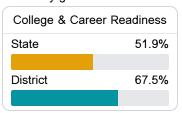
District

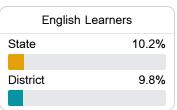


68.4%

86.7%

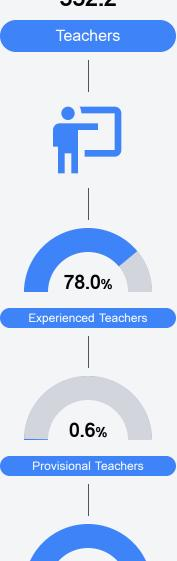








352.2



97.6%

In-Field Teachers



State

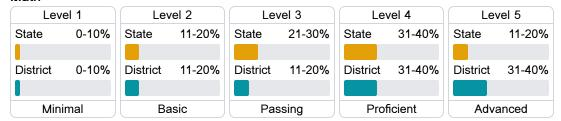
District

## **Detailed Assessment and Other Data**

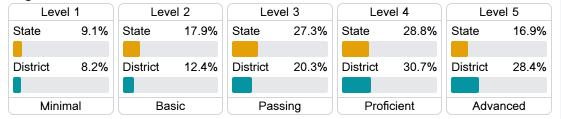
## Student Performance

The following information shows each level of student performance on statewide assessments.

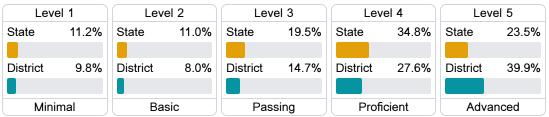
#### Math



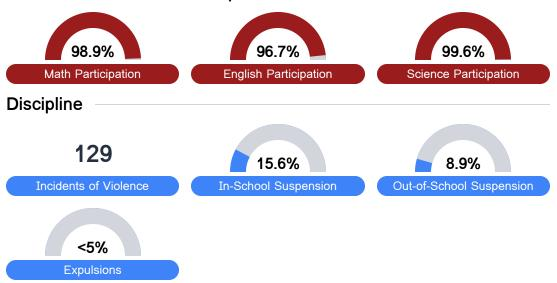
#### **English**



#### Science



## **Student Assessment Participation**



## Other Data



Chronic Absenteeism



\$12,256.92

Per-Pupil Expenditure



74.2%

Post-Secondary Enrollment



80.5%

Advanced Course Participation