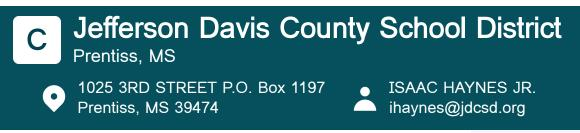


# District Report Card 2022 - 2023

For more detailed information, please visit https://msrc.mdek12.org.

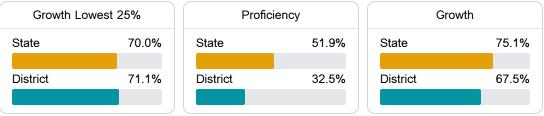


## School Accountability Grade Components

Mississippi's accountability system assigns "A" through "F" letter grades for schools and districts. Grades are based on student achievement, student growth, student participation in testing, and other academic measures.

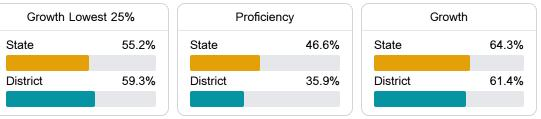
### Math

Measurements of student performance on the statewide math assessment.



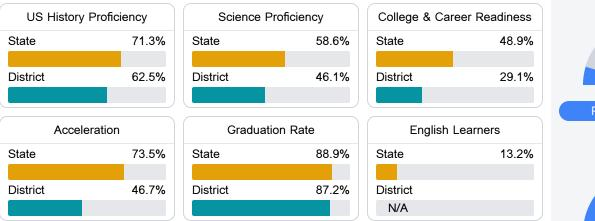
#### English

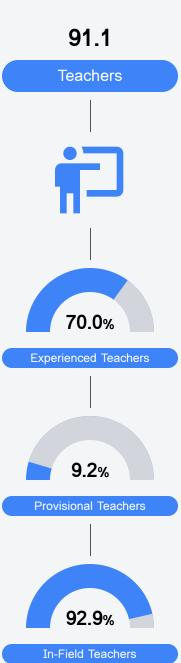
Measurements of student performance on the statewide English language arts (ELA) assessment.



#### Other Measures

Other measurements of student performance that factor into the accountability grade.





Teacher Data



#### **Detailed Assessment and Other Data** Other Data Student Performance The following information shows each level of student performance on statewide assessments. Math Level 1 Level 2 Level 3 Level 4 Level 5 State 0-10% State 11-20% State 21-30% State 31-40% State 11-20% 25.3% 8.0% 7.8% District District 26.0% District 32.0% District 26.2% District Chronic Absenteeism Minimal Basic Passing Proficient Advanced English Level 1 Level 2 Level 3 l evel 4 Level 5 8.3% State State 17.0% State 29.7% State 29.3% State 15.7% District 12.1% District 22.2% District 31.3% District 27.1% District 7.4% \$15,600.30 Minimal Basic Proficient Advanced Passing Per-Pupil Expenditure Science Level 2 Level 3 Level 4 Level 5 Level 1 State 11.4% State 11.9% State 20.8% 33.6% 22.3% State State 10.6% 10.6% 32.4% District 32.1% District 14.3% District District District Minimal Proficient Basic Passing Advanced 48.8% Student Assessment Participation Post-Secondary Enrollment 97.2% 97.7% 98.0% Science Participation English Participation Math Participation Discipline





Advanced Course Participation