

District Report Card 2023 - 2024

For more detailed information, please visit https://msrc.mdek12.org.



Heidelberg, MS 39439

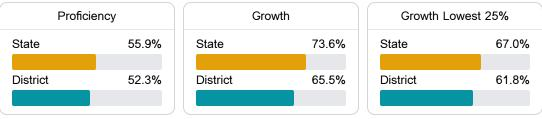
Dr. Nadene Arrington narrington@eastjasper.k12.ms.us

School Accountability Grade Components

Mississippi's accountability system assigns "A" through "F" letter grades for schools and districts. Grades are based on student achievement, student growth, student participation in testing, and other academic measures.

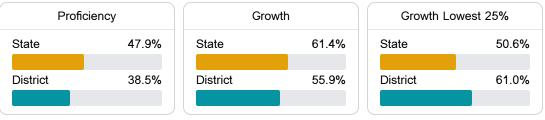
Math

Measurements of student performance on the statewide math assessment.



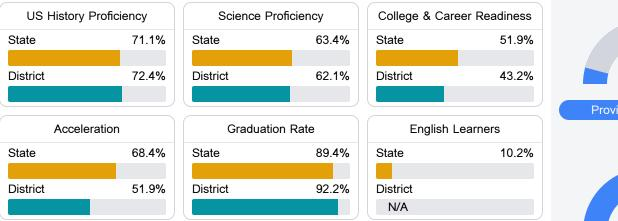
English

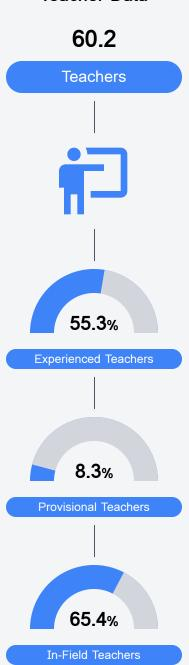
Measurements of student performance on the statewide English language arts (ELA) assessment.



Other Measures

Other measurements of student performance that factor into the accountability grade.





Teacher Data



Detailed Assessment and Other Data Other Data Student Performance The following information shows each level of student performance on statewide assessments. Math Level 1 Level 2 Level 3 Level 4 Level 5 State 0-10% State 11-20% State 21-30% State 31-40% State 11-20% 10.5% 0-10% District District 11-20% District 31-40% District 31-40% District 11-20% Chronic Absenteeism Minimal Basic Passing Proficient Advanced English Level 1 Level 2 Level 3 l evel 4 Level 5 9.1% State State 17.9% State 27.3% State 28.8% State 16.9% District 10.8% District 22.3% District 32.3% District 24.4% District 10.2% \$16,549.06 Minimal Basic Proficient Advanced Passing Per-Pupil Expenditure Science Level 2 Level 3 Level 4 Level 5 Level 1 State 11.2% State 11.0% State 19.5% 34.8% 23.5% State State 8.5% 10.2% District 37.9% District 11.9% District District District 31.6% Minimal Proficient Basic Passing Advanced 48.4 % Student Assessment Participation Post-Secondary Enrollment 99.2% 93.2% 100.0% Science Participation Math Participation English Participation Discipline 13 38.4% 17.1% Incidents of Violence **In-School Suspension Out-of-School Suspension Advanced Course**



Participation