

District Report Card 2023 - 2024

For more detailed information, please visit https://msrc.mdek12.org.



Pascagoula Gautier School District Pascagoula, MS



1006 Communy Ave Pascagoula, MS 39567



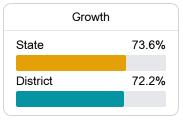
Billy Ellzey bellzey@pgsd.ms

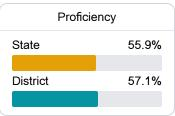
School Accountability Grade Components

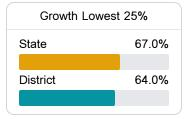
Mississippi's accountability system assigns "A" through "F" letter grades for schools and districts. Grades are based on student achievement, student growth, student participation in testing, and other academic measures.

Math

Measurements of student performance on the statewide math assessment.

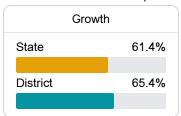






English

Measurements of student performance on the statewide English language arts (ELA) assessment.

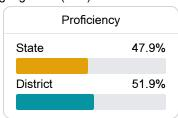




Science Proficiency

63.4%

64.0%

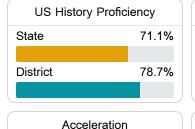


Other Measures

Other measurements of student performance that factor into the accountability grade.

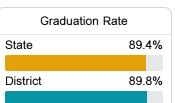
State

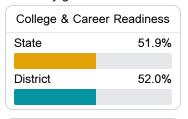
District

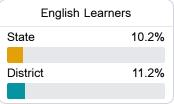


68.4%

67.0%

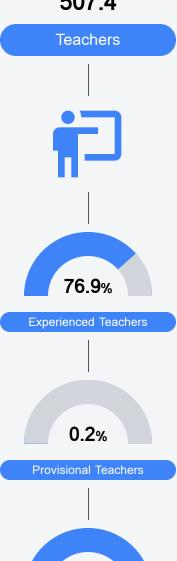






Teacher Data

507.4



98.0%

In-Field Teachers



State

District

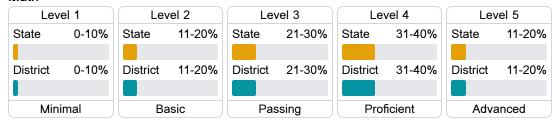
Pascagoula Gautier School District

Detailed Assessment and Other Data

Student Performance

The following information shows each level of student performance on statewide assessments.

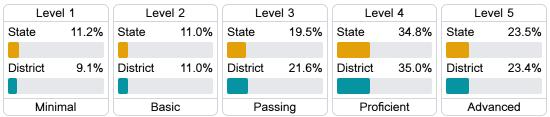
Math



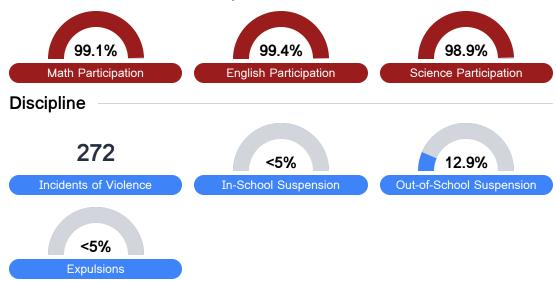
English

Level 1		Level 2		Level 3		Level 4		Level 5	
State	9.1%	State	17.9%	State	27.3%	State	28.8%	State	16.9%
District	7.6%	District	17.2%	District	25.9%	District	30.7%	District	18.5%
Minimal		Basic		Passing		Proficient		Advanced	

Science



Student Assessment Participation



Other Data



Chronic Absenteeism



\$15,166.89

Per-Pupil Expenditure



54.8%

Post-Secondary Enrollment



45.3%

Advanced Course Participation