

# District Report Card 2020 - 2021

For more detailed information, please visit <a href="https://msrc.mdek12.org">https://msrc.mdek12.org</a>.



# Moss Point Separate School District Moss Point, MS



4924 CHURCH STREET Moss Point, MS 39563



College & Career Readiness

34.3%

22.6%

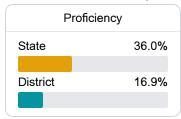
Dr. Oswago Harper oharper@mpsdnow.org

# School Accountability Grade Components

Mississippi's accountability system assigns "A" through "F" letter grades for schools and districts. Grades are based on student achievement, student growth, student participation in testing, and other academic measures. COVID - 19 pandemic disruptions continue to be reflected in 2021 - 2022 accountability data, particularly growth data.

#### Math

Measurements of student performance on the statewide math assessment.



## **English**

Measurements of student performance on the statewide English language arts (ELA) assessment.

Science Proficiency

49.6%

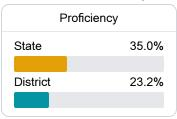
24.5%

87.7%

78.5%

State

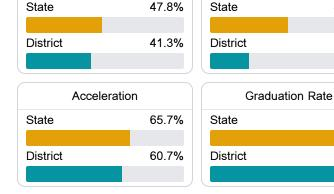
District

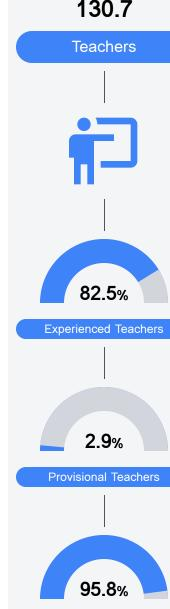


**US History Proficiency** 

#### Other Measures

Other measurements of student performance that factor into the accountability grade.





In-Field Teachers

Teacher Data



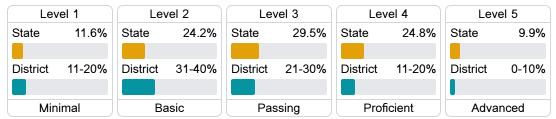
# Moss Point Separate School District

## **Detailed Assessment and Other Data**

#### Student Performance

The following information shows each level of student performance on statewide assessments.

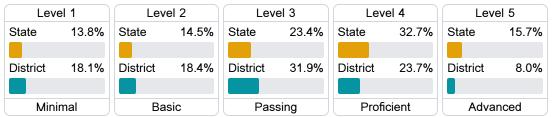
#### Math



### **English**

Level 1		Level 2		Level 3		Level 4		Level 5	
State	10.8%	State	23.1%	State	31.8%	State	24.6%	State	9.7%
District	11-20%	District	21-30%	District	31-40%	District	11-20%	District	0-10%
Minimal		Basic		Passing		Proficient		Advanced	

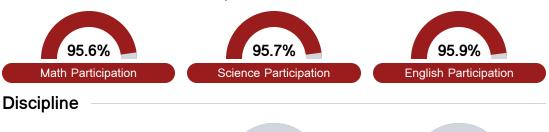
#### Science



# **Student Assessment Participation**

26

Incidents of Violence



\* Source: 2017-2018 Civil Rights Data Collection

16.8%





37.9%

Advanced Course Participation



10.1%

**Out-of-School Suspension**