

## District Report Card 2020 - 2021

For more detailed information, please visit https://msrc.mdek12.org.



# Holmes Consolidated School District

Lexington, MS



313 Olive Street Lexington, MS 39095



Jennifer Wilson jennifer.wilson@holmesccsd.org

College & Career Readiness

State

District

34.3%

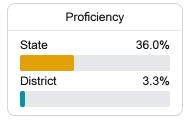
9.2%

## **School Accountability Grade Components**

Mississippi's accountability system assigns "A" through "F" letter grades for schools and districts. Grades are based on student achievement, student growth, student participation in testing, and other academic measures. COVID - 19 pandemic disruptions continue to be reflected in 2021 - 2022 accountability data, particularly growth data.

#### Math

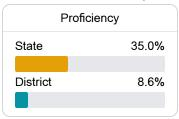
Measurements of student performance on the statewide math assessment.



#### **English**

Measurements of student performance on the statewide English language arts (ELA) assessment.

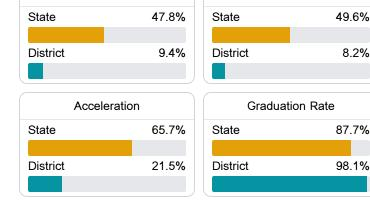
Science Proficiency



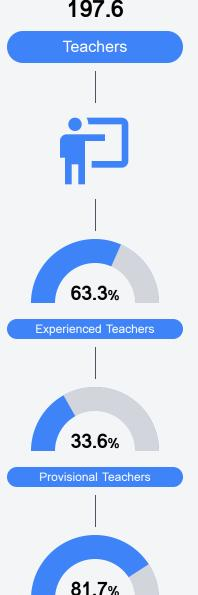
**US History Proficiency** 

### Other Measures

Other measurements of student performance that factor into the accountability grade.







**In-Field Teachers** 

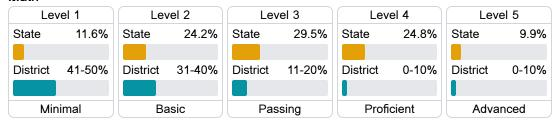


### **Detailed Assessment and Other Data**

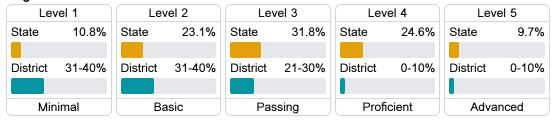
#### Student Performance

The following information shows each level of student performance on statewide assessments.

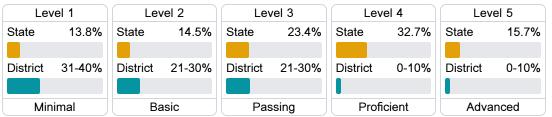
#### Math



#### **English**



#### Science



## Student Assessment Participation





<sup>\*</sup> Source: 2017-2018 Civil Rights Data Collection









**Advanced Course** Participation

