

District Report Card 2018 - 2019

For more detailed information, please visit https://msrc.mdek12.org.

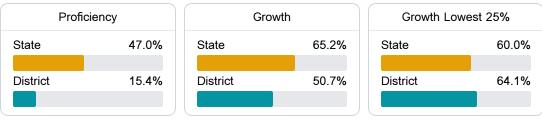


School Accountability Grade Components

Mississippi's accountability system assigns "A" through "F" letter grades for schools and districts. Grades are based on student achievement, student growth, student participation in testing, and other academic measures.

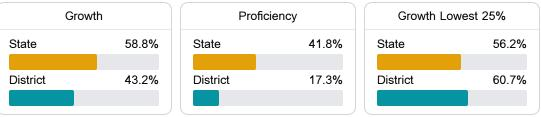
Math

Measurements of student performance on the statewide math assessment.



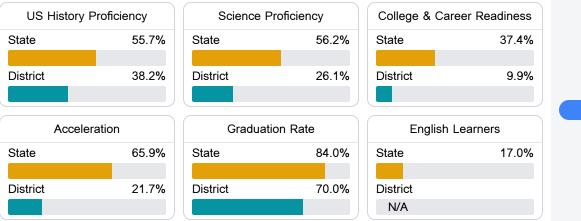
English

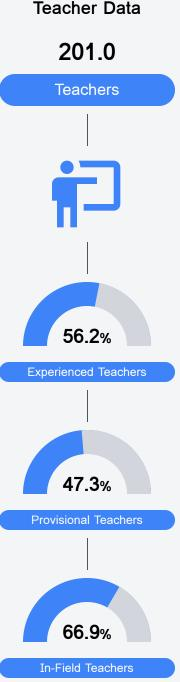
Measurements of student performance on the statewide English language arts (ELA) assessment.



Other Measures

Other measurements of student performance that factor into the accountability grade.







Detailed Assessment and Other Data Other Data Student Performance The following information shows each level of student performance on statewide assessments. Level 1 Level 2 Level 3 Level 4 Level 5 5.6% State 17.7% State 31.2% State 31.3% State 14.1% % 11-20% District 31-40% District 31-40% District 11-20% District 0-10% Chronic Absenteeism Minimal Basic Passing Proficient Advanced Level 1 Level 2 Level 3 l evel 4 Level 5 6.8% State 19.6% State 33.5% State 28.9% State 11.2% 11-20% District 31-40% District 31-40% District 11-20% District 0-10% \$8,594.22 Minimal Proficient Advanced Basic Passing Per-Pupil Expenditure Science Level 2 Level 3 Level 4 Level 5 Level 1 10.3% State State 23.4% State 36.0% State 16.7% 13.6% 21-30% 21-30% 21-30% 21-30% District 0-10% District District District Minimal Basic Passing Proficient Advanced Student Assessment Participation **Advanced Course** Participation 99.5% 99.5% 99.3% Math Participation English Participation Science Participation Discipline 249 <5% 13.9% Incidents of Violence **In-School Suspension Out-of-School Suspension** <5%

* Source: 2017-2018 Civil Rights Data Collection

Expulsions

Math

State

District

English

State

District

State

District

