

District Report Card 2023 - 2024

For more detailed information, please visit https://msrc.mdek12.org.



Pass Christian Public School District

Pass Christian, MS



6457 Kiln DeLisle Road Pass Christian, MS 39571



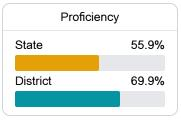
Carla J. Evers, PhD cevers@pc.k12.ms.us

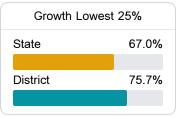
School Accountability Grade Components

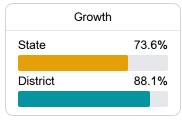
Mississippi's accountability system assigns "A" through "F" letter grades for schools and districts. Grades are based on student achievement, student growth, student participation in testing, and other academic measures.

Math

Measurements of student performance on the statewide math assessment.

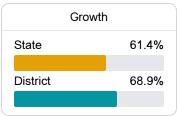


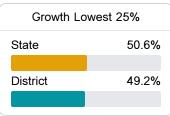




English

Measurements of student performance on the statewide English language arts (ELA) assessment.

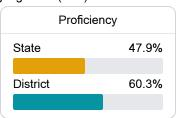




Science Proficiency

63.4%

79.5%

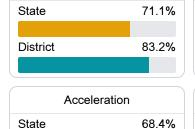


Other Measures

Other measurements of student performance that factor into the accountability grade.

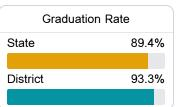
State

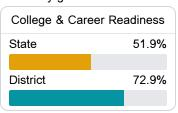
District

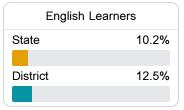


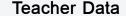
79.6%

US History Proficiency

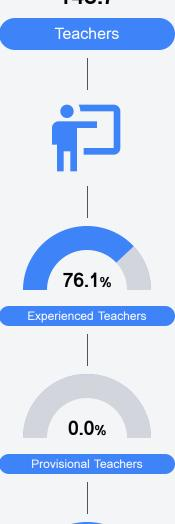


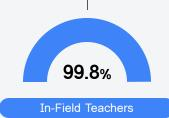






148.7







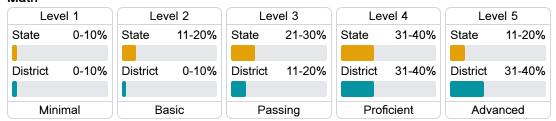
District

Detailed Assessment and Other Data

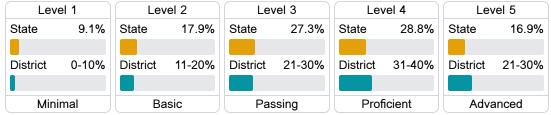
Student Performance

The following information shows each level of student performance on statewide assessments.

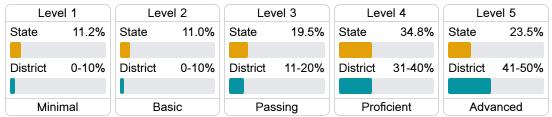
Math



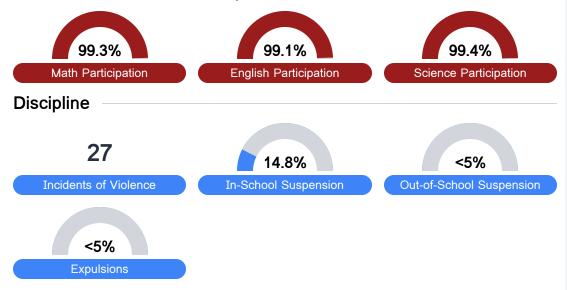
English



Science



Student Assessment Participation



Other Data



I O.∠ %

Chronic Absenteeism



\$14,505.21

Per-Pupil Expenditure



55.9%

Post-Secondary Enrollment



66.0%

Advanced Course Participation