

# District Report Card 2022 - 2023

For more detailed information, please visit https://msrc.mdek12.org.



# Pass Christian Public School District

Pass Christian, MS



6457 Kiln DeLisle Road Pass Christian, MS 39571



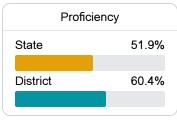
Carla J. Evers, PhD cevers@pc.k12.ms.us

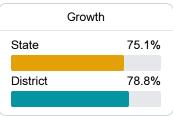
# School Accountability Grade Components

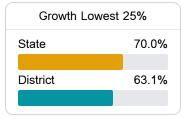
Mississippi's accountability system assigns "A" through "F" letter grades for schools and districts. Grades are based on student achievement, student growth, student participation in testing, and other academic measures.

#### Math

Measurements of student performance on the statewide math assessment.





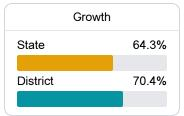


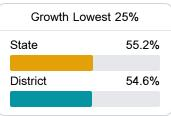
## **English**

State

District

Measurements of student performance on the statewide English language arts (ELA) assessment.

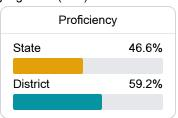




Science Proficiency

58.6%

79.5%

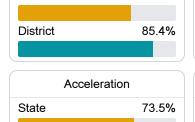


#### Other Measures

Other measurements of student performance that factor into the accountability grade.

State

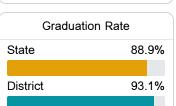
District

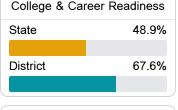



**US History Proficiency** 

71.3%

87.7%

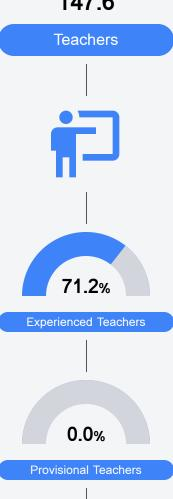


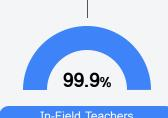






147.6







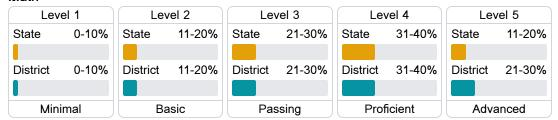


# **Detailed Assessment and Other Data**

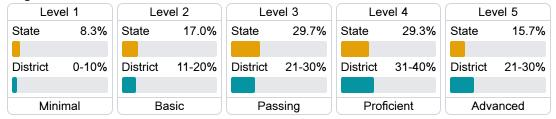
### Student Performance

The following information shows each level of student performance on statewide assessments.

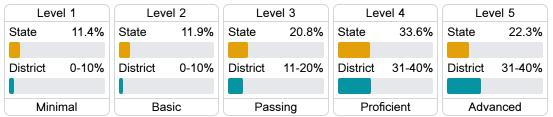
#### Math



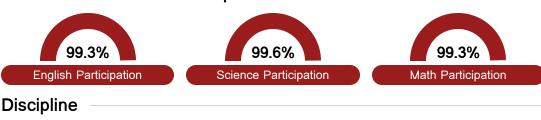
#### **English**



#### Science



# Student Assessment Participation





Incidents of Violence

49





#### Other Data



Chronic Absenteeism



\$14,733.61

Per-Pupil Expenditure



Post-Secondary Enrollment



**Advanced Course** Participation