

## District Report Card 2021 - 2022

For more detailed information, please visit <a href="https://msrc.mdek12.org">https://msrc.mdek12.org</a>.



## Pass Christian Public School District

Pass Christian, MS



6457 Kiln DeLisle Road Pass Christian, MS 39571



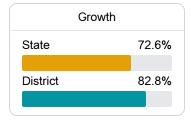
Carla J. Evers, PhD cevers@pc.k12.ms.us

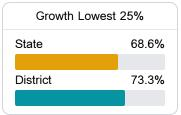
## School Accountability Grade Components

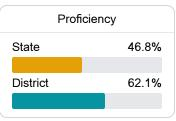
Mississippi's accountability system assigns "A" through "F" letter grades for schools and districts. Grades are based on student achievement, student growth, student participation in testing, and other academic measures. COVID - 19 pandemic disruptions continue to be reflected in 2021 - 2022 accountability data, particularly growth data.

#### Math

Measurements of student performance on the statewide math assessment.

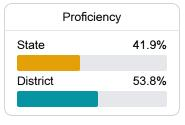




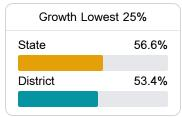


## **English**

Measurements of student performance on the statewide English language arts (ELA) assessment.

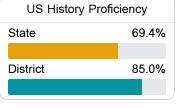


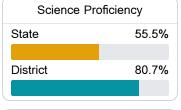




#### Other Measures

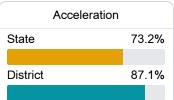
Other measurements of student performance that factor into the accountability grade.

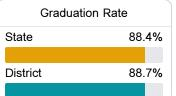




College & Care	ei Reauilless
State	42.9%
District	74.4%
English Learners	

College & Carper Peadiness

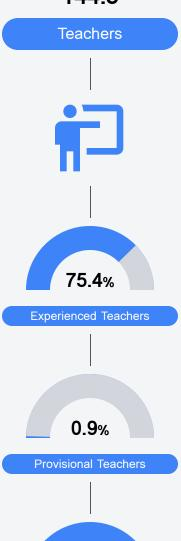


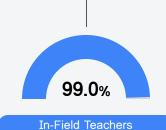




### **Teacher Data**

144.3





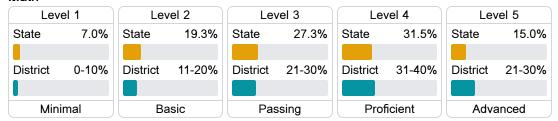


## **Detailed Assessment and Other Data**

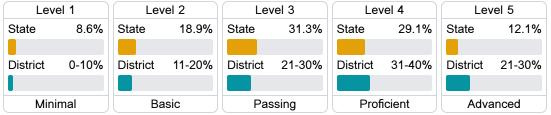
## Student Performance

The following information shows each level of student performance on statewide assessments.

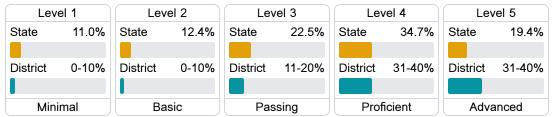
#### Math



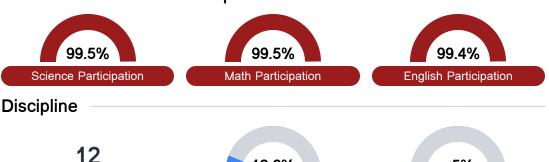
## **English**



#### Science



## Student Assessment Participation



12.6%

Incidents of Violence In-School Suspension



# Other Data



Chronic Absenteeism



\$12,337.76

Per-Pupil Expenditure



67.7%

Post-Secondary Enrollment



63.4%

Advanced Course Participation