

District Report Card 2022 - 2023

For more detailed information, please visit https://msrc.mdek12.org.



Gulfport School District Gulfport, MS



2001 Pass Road Gulfport, MS 39501



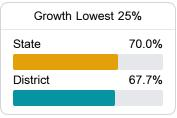
Glen East glen.east@gulfportschools.org

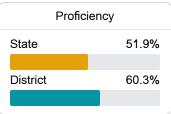
School Accountability Grade Components

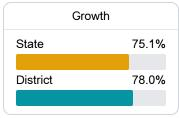
Mississippi's accountability system assigns "A" through "F" letter grades for schools and districts. Grades are based on student achievement, student growth, student participation in testing, and other academic measures.

Math

Measurements of student performance on the statewide math assessment.



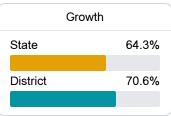




English

Measurements of student performance on the statewide English language arts (ELA) assessment.

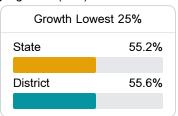
Profic	iency
State	46.6%
District	56.9%



Science Proficiency

58.6%

59.9%



Other Measures

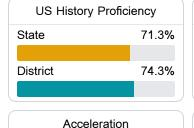
Other measurements of student performance that factor into the accountability grade.

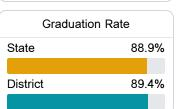
State

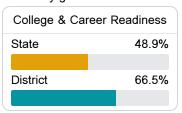
District

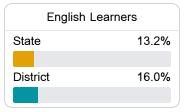
73.5%

77.8%



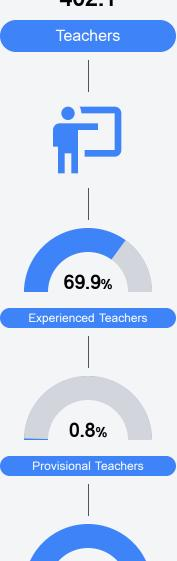








402.1



97.8%

In-Field Teachers



State

District

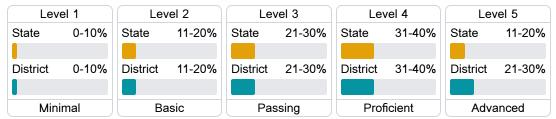
Gulfport School District

Detailed Assessment and Other Data

Student Performance

The following information shows each level of student performance on statewide assessments.

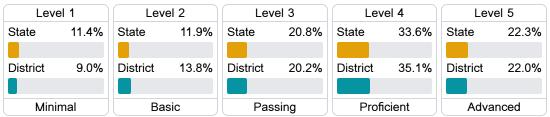
Math



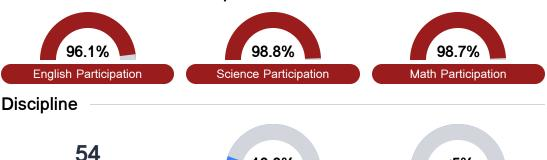
English

Level 1		Level 2		Level 3		Level 4		Level 5	
State	8.3%	State	17.0%	State	29.7%	State	29.3%	State	15.7%
District	5.2%	District	13.3%	District	27.5%	District	32.0%	District	22.1%
Minimal		Basic		Passing		Proficient		Advanced	

Science



Student Assessment Participation



10.8%

Incidents of Violence Out-of-School Suspension



Other Data



Chronic Absenteeism



\$11,374.89

Per-Pupil Expenditure



58.7%

Post-Secondary Enrollment



75.6%

Advanced Course Participation