

District Report Card 2018 - 2019

For more detailed information, please visit https://msrc.mdek12.org.



Gulfport School District Gulfport, MS



2001 Pass Road Gulfport, MS 39501



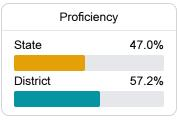
Glen East glen.east@gulfportschools.org

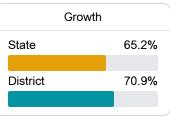
School Accountability Grade Components

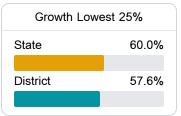
Mississippi's accountability system assigns "A" through "F" letter grades for schools and districts. Grades are based on student achievement, student growth, student participation in testing, and other academic measures.

Math

Measurements of student performance on the statewide math assessment.



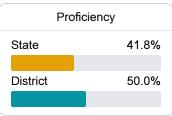


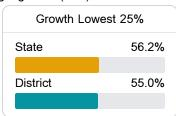


English

Measurements of student performance on the statewide English language arts (ELA) assessment.







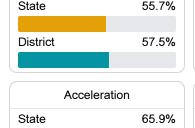
Other Measures

Other measurements of student performance that factor into the accountability grade.

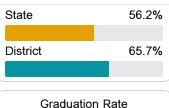
State

District

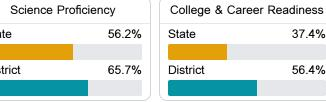
76.1%



US History Proficiency

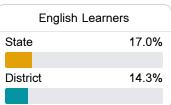


English Lea	rners
State	17.
District	14.



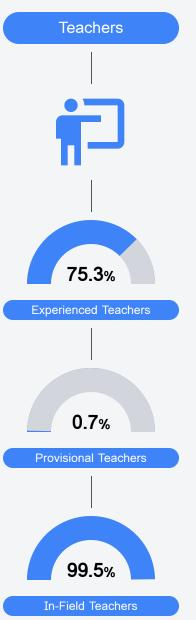
84.0%

88.6%





383.3





District

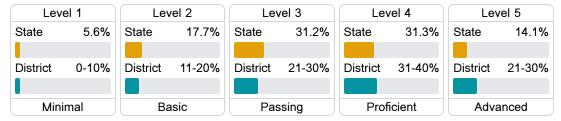
Gulfport School District

Detailed Assessment and Other Data

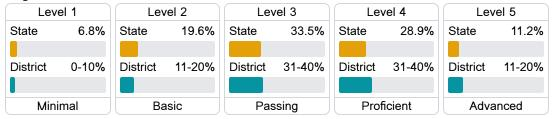
Student Performance

The following information shows each level of student performance on statewide assessments.

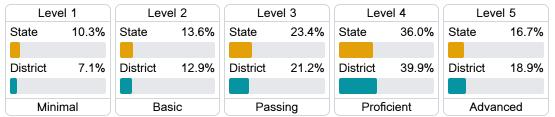
Math



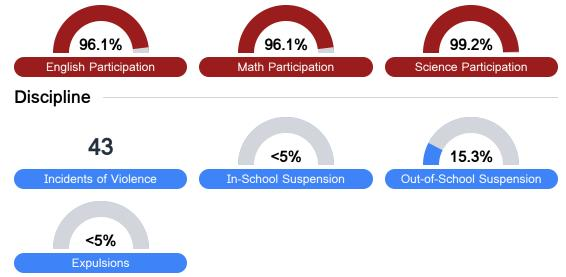
English



Science



Student Assessment Participation



^{*} Source: 2017-2018 Civil Rights Data Collection

Other Data

13 1 _%

Chronic Absenteeism



\$8,706.09

Per-Pupil Expenditure



60.6%

Post-Secondary Enrollment



71.7%

Advanced Course Participation

