

District Report Card 2022 - 2023

For more detailed information, please visit https://msrc.mdek12.org.



Biloxi Public School District Biloxi, MS



160 St. Peter Street Biloxi, MS 39530



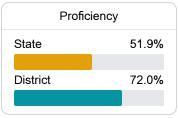
Marcus Boudreaux marcus.boudreaux@biloxischools.net

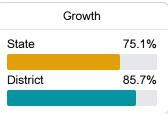
School Accountability Grade Components

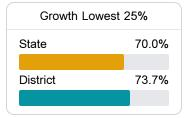
Mississippi's accountability system assigns "A" through "F" letter grades for schools and districts. Grades are based on student achievement, student growth, student participation in testing, and other academic measures.

Math

Measurements of student performance on the statewide math assessment.

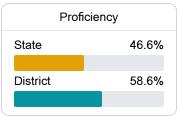


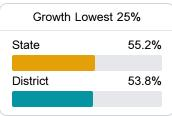




English

Measurements of student performance on the statewide English language arts (ELA) assessment.

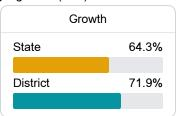




Science Proficiency

58.6%

76.9%

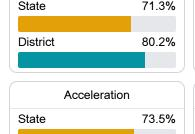


Other Measures

Other measurements of student performance that factor into the accountability grade.

State

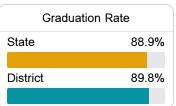
District

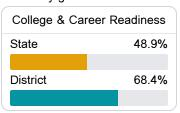


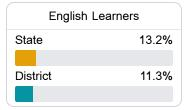
US History Proficiency

71.3%

90.4%

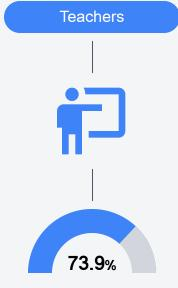


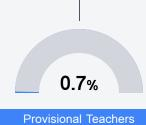






419.0





Experienced Teachers



In-Field Teachers



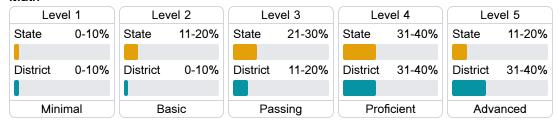
District

Detailed Assessment and Other Data

Student Performance

The following information shows each level of student performance on statewide assessments.

Math



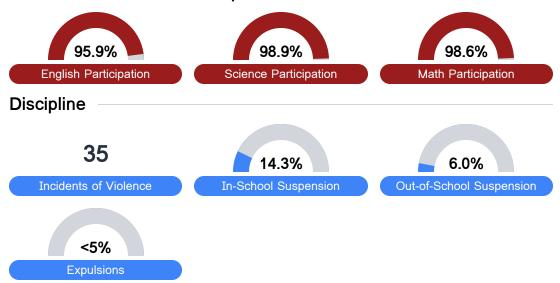
English

Level 1		Level 2		Level 3		Level 4		Level 5	
State	8.3%	State	17.0%	State	29.7%	State	29.3%	State	15.7%
District	6.6%	District	12.1%	District	25.5%	District	32.8%	District	23.0%
Minimal		Basic		Passing		Proficient		Advanced	

Science

Level 1		Level 2		Level 3		Level 4		Level 5	
State	11.4%	State	11.9%	State	20.8%	State	33.6%	State	22.3%
District	6.1%	District	8.3%	District	12.8%	District	33.4%	District	39.5%
Minimal		Basic		Passing		Proficient		Advanced	

Student Assessment Participation



Other Data



Chronic Absenteeism



\$12,667.80

Per-Pupil Expenditure



62.4 %

Post-Secondary Enrollment



70.2%

Advanced Course Participation

