

District Report Card 2021 - 2022

For more detailed information, please visit https://msrc.mdek12.org.



Biloxi Public School District Biloxi, MS



160 St. Peter Street Biloxi, MS 39530



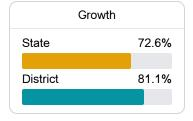
Marcus Boudreaux marcus.boudreaux@biloxischools.net

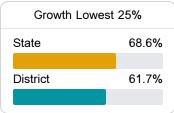
School Accountability Grade Components

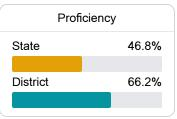
Mississippi's accountability system assigns "A" through "F" letter grades for schools and districts. Grades are based on student achievement, student growth, student participation in testing, and other academic measures. COVID - 19 pandemic disruptions continue to be reflected in 2021 - 2022 accountability data, particularly growth data.

Math

Measurements of student performance on the statewide math assessment.

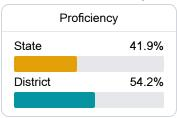


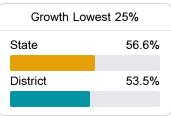




English

Measurements of student performance on the statewide English language arts (ELA) assessment.

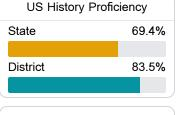


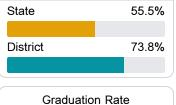




Other Measures

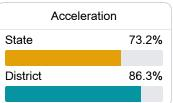
Other measurements of student performance that factor into the accountability grade.

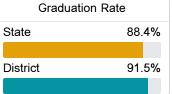




Science Proficiency

| College & Career Readiness | |
|----------------------------|-------|
| State | 42.9% |
| | |
| District | 61.3% |
| | |
| Fralish I sames | |

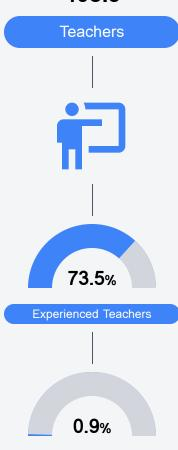


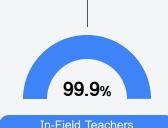




Teacher Data

408.9





Provisional Teachers

In-Field Teachers

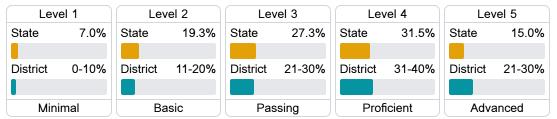


Detailed Assessment and Other Data

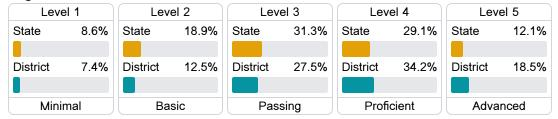
Student Performance

The following information shows each level of student performance on statewide assessments.

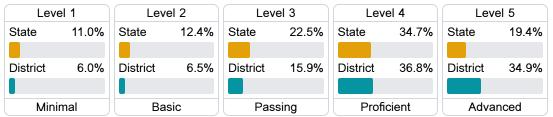
Math



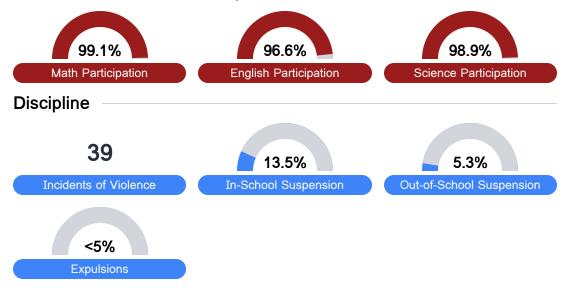
English



Science



Student Assessment Participation



Other Data



Chronic Absenteeism



\$11,827.55

Per-Pupil Expenditure



69.2%

Post-Secondary Enrollment



69.1%

Advanced Course Participation