

## District Report Card 2018 - 2019

For more detailed information, please visit <a href="https://msrc.mdek12.org">https://msrc.mdek12.org</a>.



# Harrison County School District Gulfport, MS



11072 HIGHWAY 49 Gulfport, MS 39503



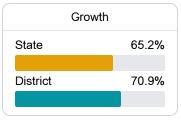
Mitchell King mking@harrison.k12.ms.us

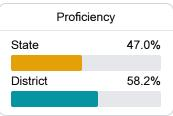
### **School Accountability Grade Components**

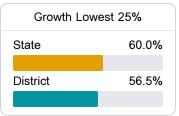
Mississippi's accountability system assigns "A" through "F" letter grades for schools and districts. Grades are based on student achievement, student growth, student participation in testing, and other academic measures.

### Math

Measurements of student performance on the statewide math assessment.

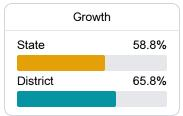


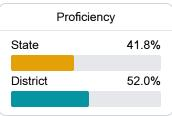




### **English**

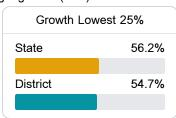
Measurements of student performance on the statewide English language arts (ELA) assessment.





Science Proficiency

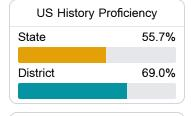
56.2%



### Other Measures

Other measurements of student performance that factor into the accountability grade.

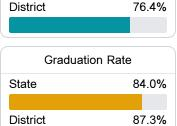
State



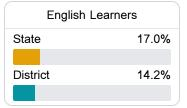
Acceleration

65.9%

67.5%

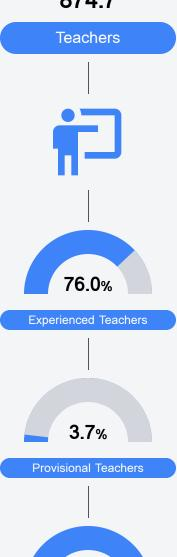


College & Career Readiness	
State	37.4%
District	45.0%





874.7



98.1%

In-Field Teachers



State

District

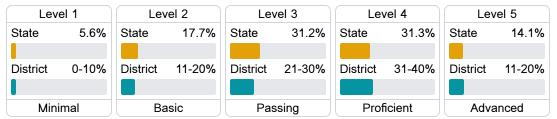
# **Harrison County School District**

### **Detailed Assessment and Other Data**

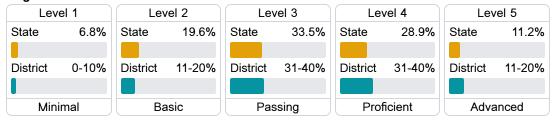
### Student Performance

The following information shows each level of student performance on statewide assessments.

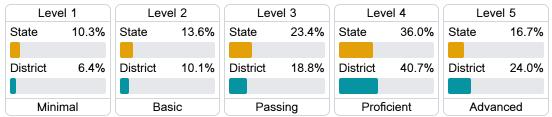
### Math



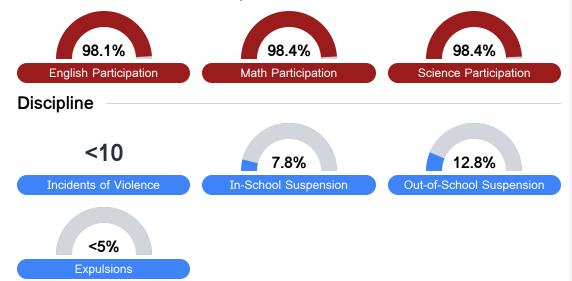
### **English**



### Science



### **Student Assessment Participation**



<sup>\*</sup> Source: 2017-2018 Civil Rights Data Collection

# Other Data 11.9 % Chronic Absenteeism



\$8,075.64

Per-Pupil Expenditure



Post-Secondary Enrollment



39.5%

Advanced Course Participation

