

District Report Card 2022 - 2023

For more detailed information, please visit https://msrc.mdek12.org.



Grenada School District Grenada. MS



253 SOUTH MAIN STREET Grenada, MS 38901



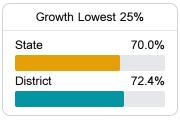
DR. DAVID DAIGNEAULT ddaigneault@grenadak12.com

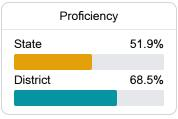
School Accountability Grade Components

Mississippi's accountability system assigns "A" through "F" letter grades for schools and districts. Grades are based on student achievement, student growth, student participation in testing, and other academic measures.

Math

Measurements of student performance on the statewide math assessment.



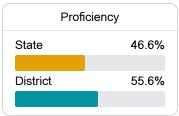




English

State

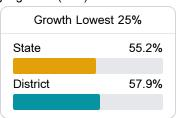
Measurements of student performance on the statewide English language arts (ELA) assessment.



US History Proficiency

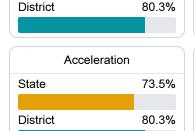
71.3%

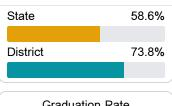




Other Measures

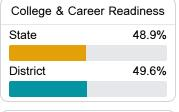
Other measurements of student performance that factor into the accountability grade.

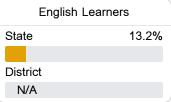




Science Proficiency

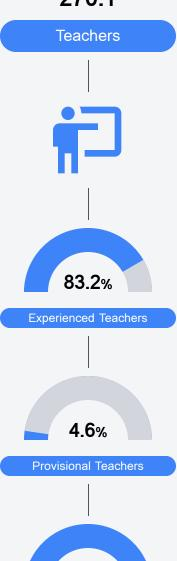
Graduation Rate								
State	88.9%							
District	82.9%							





Teacher Data

270.1



96.9%

In-Field Teachers



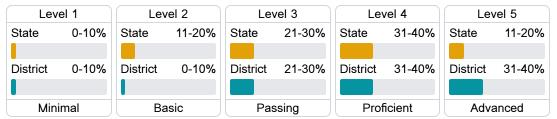
Grenada School District

Detailed Assessment and Other Data

Student Performance

The following information shows each level of student performance on statewide assessments.

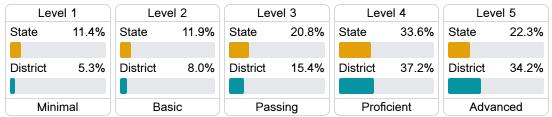
Math



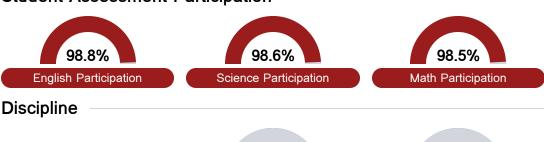
English

Level 1		Level 2		Level 3		Level 4		Level 5	
State	8.3%	State	17.0%	State	29.7%	State	29.3%	State	15.7%
District	5.1%	District	13.7%	District	27.6%	District	33.9%	District	19.8%
Minimal		Basic		Passing		Proficient		Advanced	

Science



Student Assessment Participation





Incidents of Violence

28



In-School Suspension



Other Data



Chronic Absenteeism



\$11,434.22

Per-Pupil Expenditure



Post-Secondary Enrollment



Advanced Course Participation