

## District Report Card 2022 - 2023

For more detailed information, please visit <a href="https://msrc.mdek12.org">https://msrc.mdek12.org</a>.



# Hattiesburg Public School District Hattiesburg, MS



301 Mamie St Hattiesburg, MS 39401



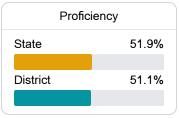
Robert Williams superintendent@hattiesburgpsd.com

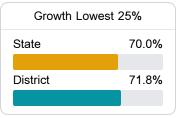
### **School Accountability Grade Components**

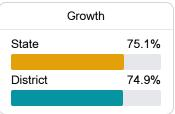
Mississippi's accountability system assigns "A" through "F" letter grades for schools and districts. Grades are based on student achievement, student growth, student participation in testing, and other academic measures.

#### Math

Measurements of student performance on the statewide math assessment.

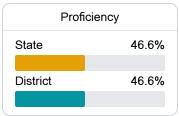






#### **English**

Measurements of student performance on the statewide English language arts (ELA) assessment.

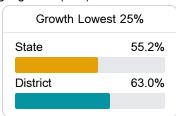




Science Proficiency

58.6%

61.7%

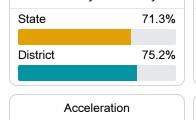


#### Other Measures

Other measurements of student performance that factor into the accountability grade.

State

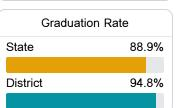
District

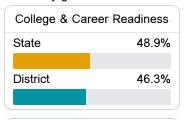


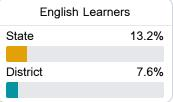
73.5%

70.7%

**US History Proficiency** 



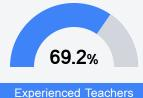




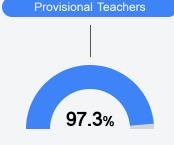


285.4













State

District

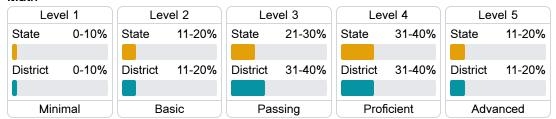
# Hattiesburg Public School District

#### **Detailed Assessment and Other Data**

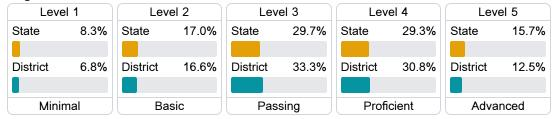
#### Student Performance

The following information shows each level of student performance on statewide assessments.

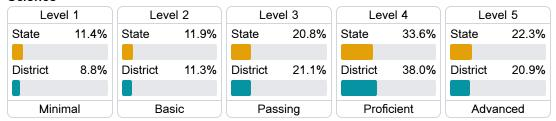
#### Math



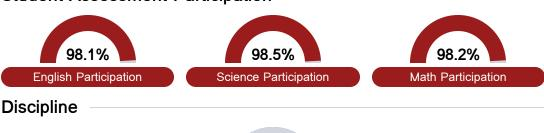
#### **English**



#### Science



#### Student Assessment Participation





#### Other Data



Chronic Absenteeism



\$13,324.31

Per-Pupil Expenditure



Post-Secondary Enrollment



**Advanced Course** Participation