

# District Report Card 2023 - 2024

For more detailed information, please visit <a href="https://msrc.mdek12.org">https://msrc.mdek12.org</a>.



# Forrest County School District

Hattiesburg, MS



400 Forrest Street Hattiesburg, MS 39401



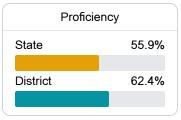
Brian Freeman bfreeman@fcsd.us

# School Accountability Grade Components

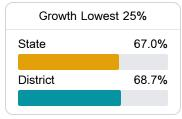
Mississippi's accountability system assigns "A" through "F" letter grades for schools and districts. Grades are based on student achievement, student growth, student participation in testing, and other academic measures.

#### Math

Measurements of student performance on the statewide math assessment.

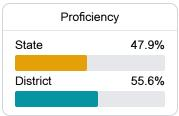






### **English**

Measurements of student performance on the statewide English language arts (ELA) assessment.

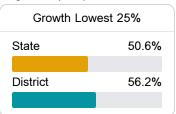




Science Proficiency

63.4%

70.8%



#### Other Measures

Other measurements of student performance that factor into the accountability grade.

State

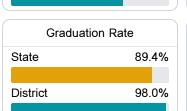
District

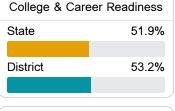
| Acceleration |       |
|--------------|-------|
| District     | 70.8% |
| State        | 71.1% |

68.4%

68.3%

**US History Proficiency** 

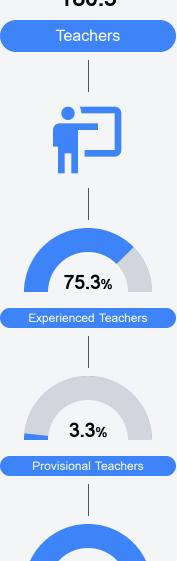








180.3



97.9%

In-Field Teachers



State

District

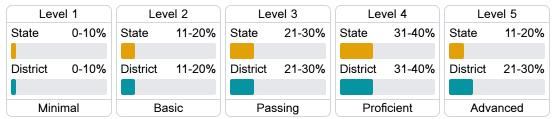
# Forrest County School District

## **Detailed Assessment and Other Data**

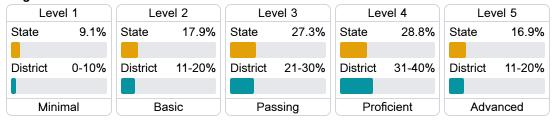
### Student Performance

The following information shows each level of student performance on statewide assessments.

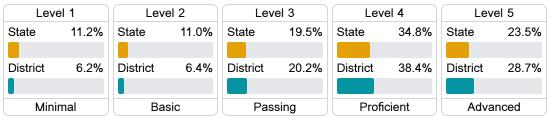
#### Math



#### **English**

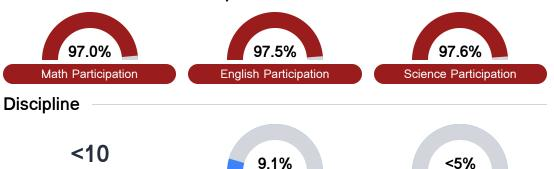


#### Science

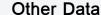


# Student Assessment Participation

Incidents of Violence



**Out-of-School Suspension** 





Chronic Absenteeism



\$13,286.06

Per-Pupil Expenditure



53.3%

Post-Secondary Enrollment



44.0%

Advanced Course Participation

**Expulsions**