

District Report Card 2022 - 2023

For more detailed information, please visit https://msrc.mdek12.org.



Hazlehurst City School District Hazlehurst, MS



119 Robert McDaniel Drive Hazlehurst, MS 39083



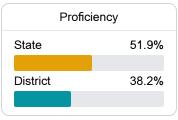
Cloyd Garth cgarth@hazlehurst.k12.ms.us

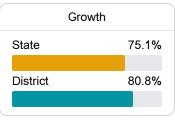
School Accountability Grade Components

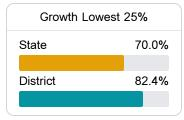
Mississippi's accountability system assigns "A" through "F" letter grades for schools and districts. Grades are based on student achievement, student growth, student participation in testing, and other academic measures.

Math

Measurements of student performance on the statewide math assessment.



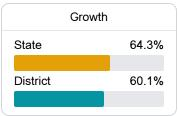




English

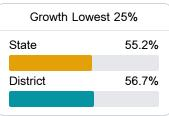
State

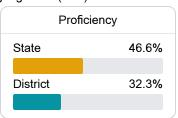
Measurements of student performance on the statewide English language arts (ELA) assessment.



US History Proficiency

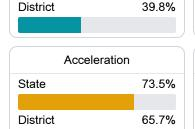
71.3%

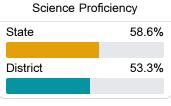




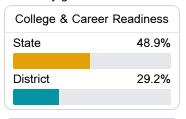
Other Measures

Other measurements of student performance that factor into the accountability grade.





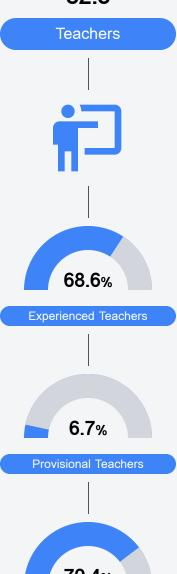
Graduation Rate									
State	88.9%								
District	79.8%								

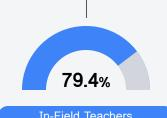




Teacher Data

82.3





In-Field Teachers



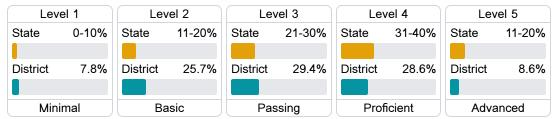
Hazlehurst City School District

Detailed Assessment and Other Data

Student Performance

The following information shows each level of student performance on statewide assessments.

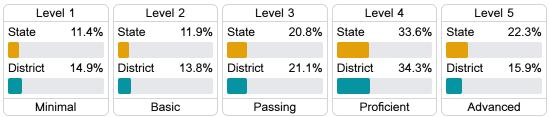
Math



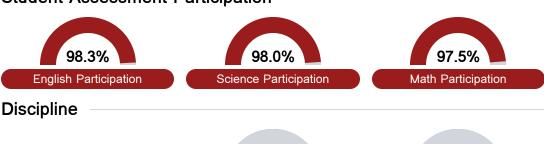
English

Level 1		Level 2		Level 3		Level 4		Level 5	
State	8.3%	State	17.0%	State	29.7%	State	29.3%	State	15.7%
District	18.1%	District	21.3%	District	30.8%	District	22.8%	District	6.9%
Minimal		Basic		Passing		Proficient		Advanced	

Science



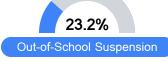
Student Assessment Participation



Incidents of Violence

116





Other Data



Chronic Absenteeism



\$11,853.63

Per-Pupil Expenditure



Post-Secondary Enrollment



62.0%

Advanced Course Participation