

# District Report Card 2018 - 2019

For more detailed information, please visit https://msrc.mdek12.org.

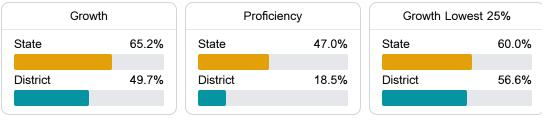


## School Accountability Grade Components

Mississippi's accountability system assigns "A" through "F" letter grades for schools and districts. Grades are based on student achievement, student growth, student participation in testing, and other academic measures.

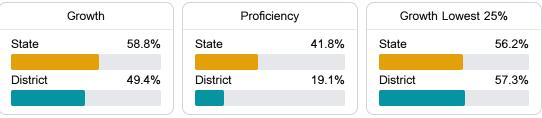
### Math

Measurements of student performance on the statewide math assessment.



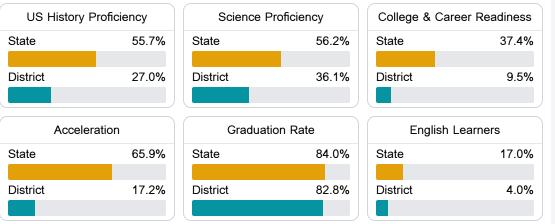
#### English

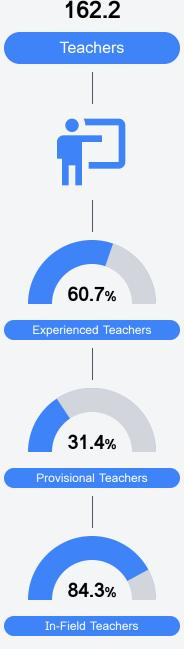
Measurements of student performance on the statewide English language arts (ELA) assessment.



#### **Other Measures**

Other measurements of student performance that factor into the accountability grade.





Teacher Data



#### **Detailed Assessment and Other Data** Other Data Student Performance The following information shows each level of student performance on statewide assessments. Math Level 1 Level 2 Level 3 Level 4 Level 5 State 5.6% State 17.7% State 31.2% State 31.3% State 14.1% 20 % 11-20% District 31-40% District 31-40% District 11-20% District 0-10% District Chronic Absenteeism Minimal Basic Passing Proficient Advanced English Level 1 Level 2 Level 3 l evel 4 Level 5 State 6.8% State 19.6% State 33.5% State 28.9% State 11.2% District 11-20% District 31-40% District 31-40% District 11-20% District 0-10% \$9,959.04 Minimal Proficient Advanced Basic Passing Per-Pupil Expenditure Science Level 3 Level 4 Level 1 Level 2 Level 5 State 10.3% State 23.4% State 36.0% State 16.7% 13.6% State 21-30% 21-30% 21-30% 11-20% District 0-10% District District District District Proficient Minimal Basic Passing Advanced 79.5% Student Assessment Participation Post-Secondary Enrollment 97.5% 98.9% 98.2% Science Participation English Participation Math Participation Discipline 79 12.0% 12.7% Incidents of Violence **In-School Suspension Out-of-School Suspension Advanced Course** Participation <5% Expulsions \* Source: 2017-2018 Civil Rights Data Collection