

District Report Card 2022 - 2023

For more detailed information, please visit https://msrc.mdek12.org.





104 East Franklin Street Quitman, MS 39355



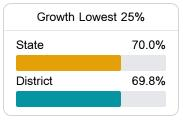
Dr. Minnie Dace mdace@qsdk12.org

School Accountability Grade Components

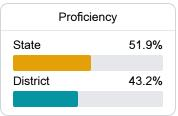
Mississippi's accountability system assigns "A" through "F" letter grades for schools and districts. Grades are based on student achievement, student growth, student participation in testing, and other academic measures.

Math

Measurements of student performance on the statewide math assessment.

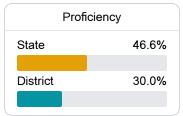






English

Measurements of student performance on the statewide English language arts (ELA) assessment.

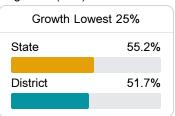




Science Proficiency

58.6%

40.7%

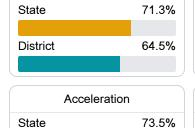


Other Measures

Other measurements of student performance that factor into the accountability grade.

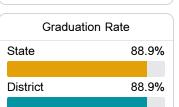
State

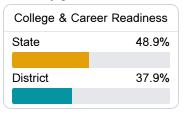
District

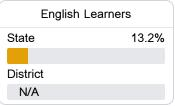


73.7%

US History Proficiency

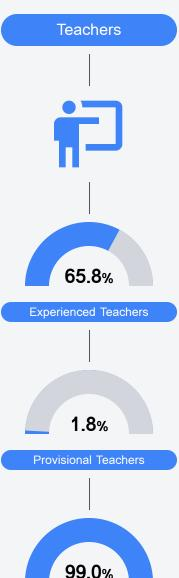








109.1



In-Field Teachers



District

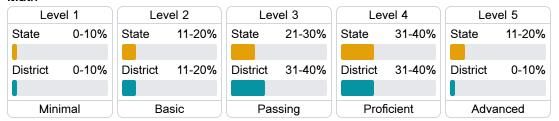
Quitman School District

Detailed Assessment and Other Data

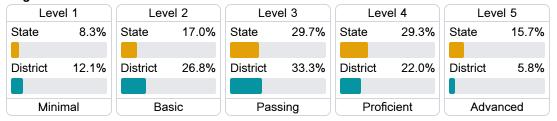
Student Performance

The following information shows each level of student performance on statewide assessments.

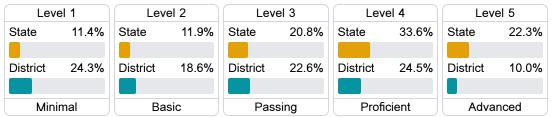
Math



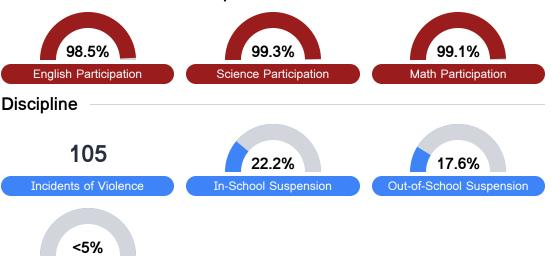
English



Science



Student Assessment Participation



Other Data



Chronic Absenteeism



\$12,479.48

Per-Pupil Expenditure



60.4%

Post-Secondary Enrollment



66.1%

Advanced Course Participation

Expulsions