

District Report Card 2020 - 2021

For more detailed information, please visit https://msrc.mdek12.org.





104 East Franklin Street Quitman, MS 39355



College & Career Readiness

State

District

34.3%

23.4%

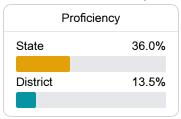
Dr. Minnie Dace mdace@qsdk12.org

School Accountability Grade Components

Mississippi's accountability system assigns "A" through "F" letter grades for schools and districts. Grades are based on student achievement, student growth, student participation in testing, and other academic measures. COVID - 19 pandemic disruptions continue to be reflected in 2021 - 2022 accountability data, particularly growth data.

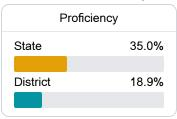
Math

Measurements of student performance on the statewide math assessment.



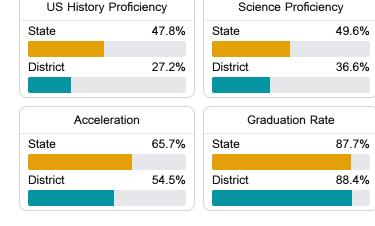
English

Measurements of student performance on the statewide English language arts (ELA) assessment.



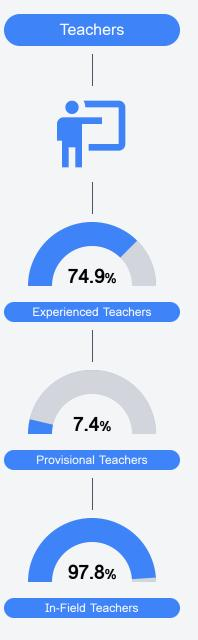
Other Measures

Other measurements of student performance that factor into the accountability grade.





105.5





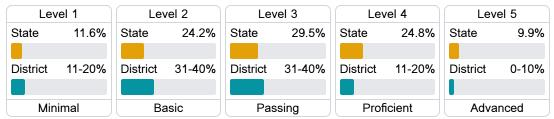
Quitman School District

Detailed Assessment and Other Data

Student Performance

The following information shows each level of student performance on statewide assessments.

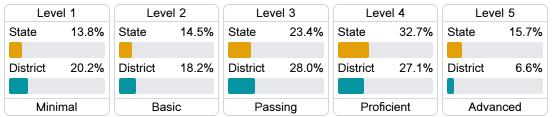
Math



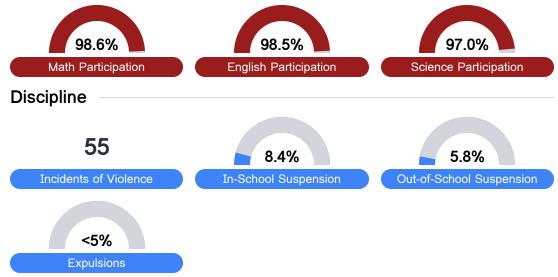
English

Level 1		Level 2		Level 3		Level 4		Level 5	
State	10.8%	State	23.1%	State	31.8%	State	24.6%	State	9.7%
District	11-20%	District	21-30%	District	31-40%	District	11-20%	District	0-10%
Minimal		Basic		Passing		Proficient		Advanced	


Science



Student Assessment Participation



^{*} Source: 2017-2018 Civil Rights Data Collection





\$10,988.61

Per-Pupil Expenditure



Post-Secondary Enrollment



42.7%

Advanced Course Participation

