

District Report Card 2017 - 2018

For more detailed information, please visit https://msrc.mdek12.org.



Choctaw County School District Ackerman, MS



19 East Main Street Ackerman, MS 39735



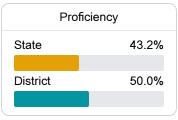
Stewart G. Beard Jr. glenbeard@choctawsd.ms

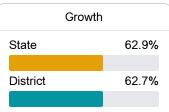
School Accountability Grade Components

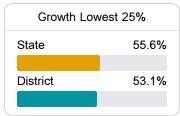
Mississippi's accountability system assigns "A" through "F" letter grades for schools and districts. Grades are based on student achievement, student growth, student participation in testing, and other academic measures.

Math

Measurements of student performance on the statewide math assessment.





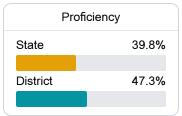


English

State

-. . . .

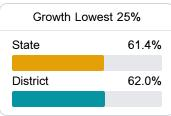
Measurements of student performance on the statewide English language arts (ELA) assessment.



US History Proficiency

53.9%

0- 00/

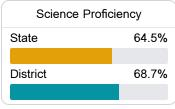


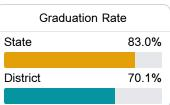


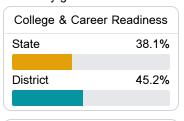
Other Measures

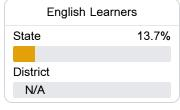
Other measurements of student performance that factor into the accountability grade.

District	35.2%
Acceleration	
State	58.2%
District	71.5%



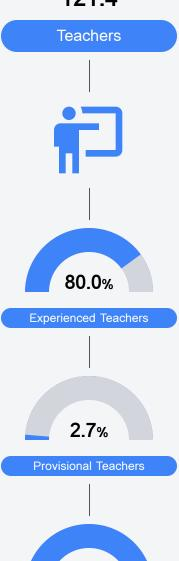






Teacher Data

121.4



98.8%

In-Field Teachers



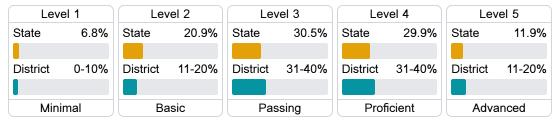
Choctaw County School District

Detailed Assessment and Other Data

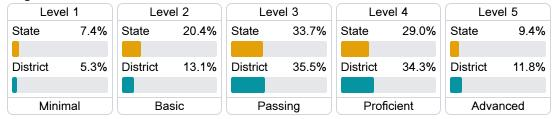
Student Performance

The following information shows each level of student performance on statewide assessments.

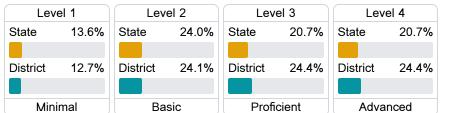
Math



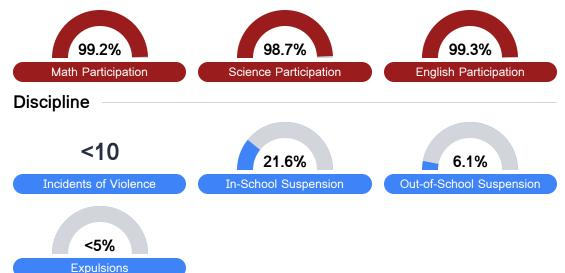
English



Science



Student Assessment Participation



^{*} Source: 2017-2018 Civil Rights Data Collection



11.2 %

Chronic Absenteeism



\$11,925.39

Per-Pupil Expenditure



69.6%

Post-Secondary Enrollment



35.5%

Advanced Course Participation

