

District Report Card 2022 - 2023

For more detailed information, please visit https://msrc.mdek12.org.



Cleveland School District

Cleveland, MS



305 MERRITT DRIVE Cleveland, MS 38732



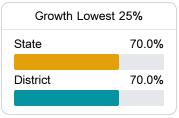
Dr. Lisa Bramuchi
Ibramuchi@cleveland.k12.ms.us

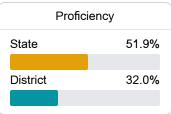
School Accountability Grade Components

Mississippi's accountability system assigns "A" through "F" letter grades for schools and districts. Grades are based on student achievement, student growth, student participation in testing, and other academic measures.

Math

Measurements of student performance on the statewide math assessment.

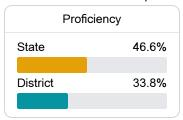




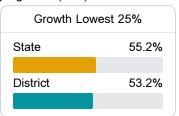


English

Measurements of student performance on the statewide English language arts (ELA) assessment.

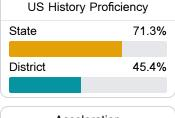


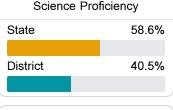




Other Measures

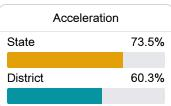
Other measurements of student performance that factor into the accountability grade.

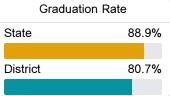




| 48.9% | | | | | | | | | |
|------------------|--|--|--|--|--|--|--|--|--|
| 25.4% | | | | | | | | | |
| 25.4 // | | | | | | | | | |
| English Learners | | | | | | | | | |
| | | | | | | | | | |

College & Career Readiness

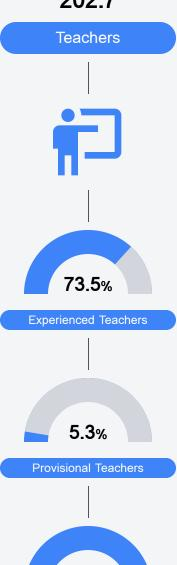






Teacher Data

202.7



96.7%

In-Field Teachers

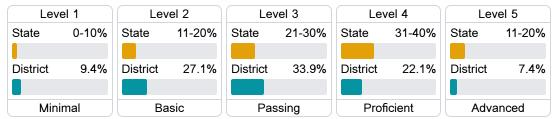


Detailed Assessment and Other Data

Student Performance

The following information shows each level of student performance on statewide assessments.

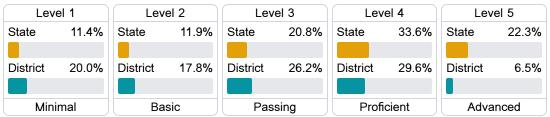
Math



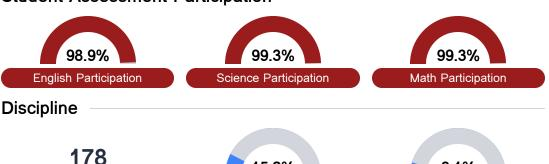
English

| Level 1 | | Level 2 | | Level 3 | | Level 4 | | Level 5 | |
|----------|-------|----------|-------|----------|-------|------------|-------|----------|-------|
| State | 8.3% | State | 17.0% | State | 29.7% | State | 29.3% | State | 15.7% |
| | | | | | | | | | |
| District | 12.0% | District | 24.6% | District | 32.3% | District | 22.4% | District | 8.8% |
| | | | | | | | | | |
| Minimal | | Basic | | Passing | | Proficient | | Advanced | |

Science



Student Assessment Participation



Incidents of Violence





Other Data



Chronic Absenteeism



\$11,954.35

Per-Pupil Expenditure



Post-Secondary Enrollment



39.0%

Advanced Course Participation