

District Report Card 2022 - 2023

For more detailed information, please visit https://msrc.mdek12.org.



Kosciusko School District

Kosciusko, MS



229 West Washington St Kosciusko, MS 39090



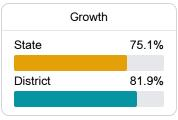
Zach Bost zach.bost@kosciuskoschools.com

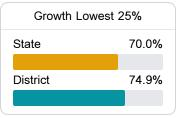
School Accountability Grade Components

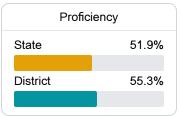
Mississippi's accountability system assigns "A" through "F" letter grades for schools and districts. Grades are based on student achievement, student growth, student participation in testing, and other academic measures.

Math

Measurements of student performance on the statewide math assessment.



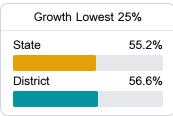




English

Measurements of student performance on the statewide English language arts (ELA) assessment.

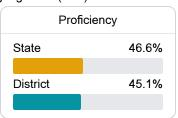




Science Proficiency

58.6%

52.3%



Other Measures

Other measurements of student performance that factor into the accountability grade.

State

District

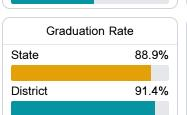
03 History Fronciericy						
State	71.3%					
District	54.9%					

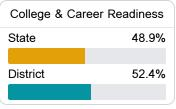
Acceleration

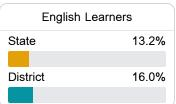
73.5%

72.9%

LIS History Proficiency

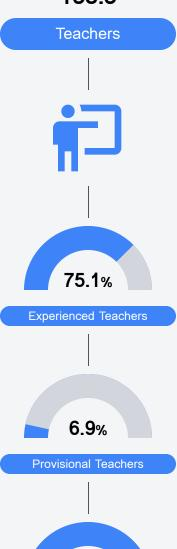








158.5



95.7%

In-Field Teachers



State

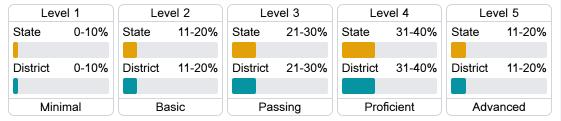
District

Detailed Assessment and Other Data

Student Performance

The following information shows each level of student performance on statewide assessments.

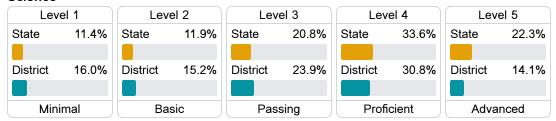
Math



English

Level 1		Level 2		Level 3		Level 4		Level 5	
State	8.3%	State	17.0%	State	29.7%	State	29.3%	State	15.7%
District	9.0%	District	17.3%	District	30.3%	District	28.7%	District	14.8%
Minimal		Ba	sic	Passing		Proficient		Advanced	

Science



Student Assessment Participation



Discipline



Other Data



Chronic Absenteeism



\$12,582.11

Per-Pupil Expenditure



62.0%

Post-Secondary Enrollment



50.5%

Advanced Course Participation