

District Report Card 2022 - 2023

For more detailed information, please visit https://msrc.mdek12.org.



Attala County School District

Kosciusko, MS



100 COURTHOUSE SUITE 3 Kosciusko, MS 39090



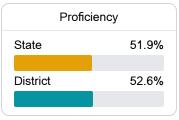
Kyle Hammond khammond@attala.k12.ms.us

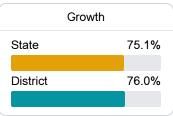
School Accountability Grade Components

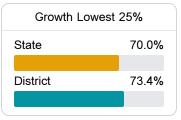
Mississippi's accountability system assigns "A" through "F" letter grades for schools and districts. Grades are based on student achievement, student growth, student participation in testing, and other academic measures.

Math

Measurements of student performance on the statewide math assessment.

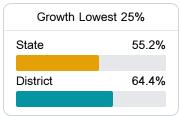


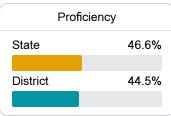




English

Measurements of student performance on the statewide English language arts (ELA) assessment.

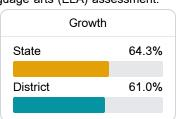




Science Proficiency

58.6%

63.7%

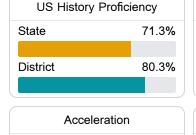


Other Measures

Other measurements of student performance that factor into the accountability grade.

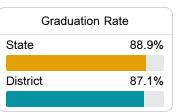
State

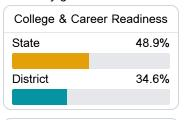
District



73.5%

64.3%

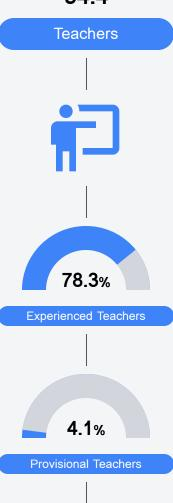


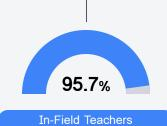






94.4









State

District

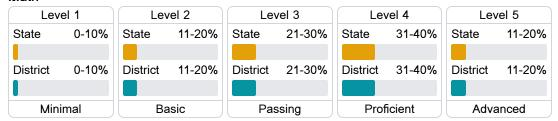
Attala County School District

Detailed Assessment and Other Data

Student Performance

The following information shows each level of student performance on statewide assessments.

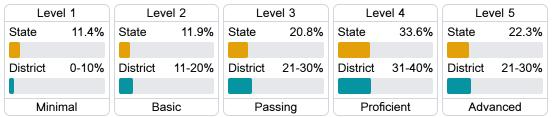
Math



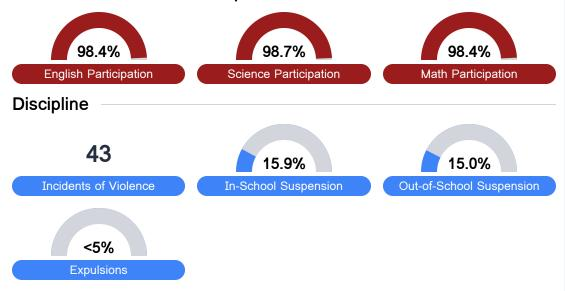
English

| Level 1 | | Level 2 | | Level 3 | | Level 4 | | Level 5 | |
|----------|------|----------|-------|----------|-------|------------|-------|----------|-------|
| State | 8.3% | State | 17.0% | State | 29.7% | State | 29.3% | State | 15.7% |
| | | | | | | | | | |
| District | 5.7% | District | 16.6% | District | 34.2% | District | 31.4% | District | 12.1% |
| | | | | | | | | | |
| Minimal | | Basic | | Passing | | Proficient | | Advanced | |

Science



Student Assessment Participation



Other Data



Chronic Absenteeism



\$15,293.64

Per-Pupil Expenditure



45.6%

Post-Secondary Enrollment



49.5%

Advanced Course Participation