

# District Report Card 2020 - 2021

For more detailed information, please visit <a href="https://msrc.mdek12.org">https://msrc.mdek12.org</a>.



# Natchez-Adams School District Natchez. MS



10 Homochitto Street Natchez, MS 39121



Zandra McDonald-Green Interim Supt. zanmcdonald@natchez.k12.ms.us

College & Career Readiness

State

District

34.3%

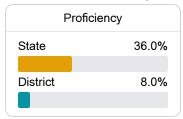
13.4%

# School Accountability Grade Components

Mississippi's accountability system assigns "A" through "F" letter grades for schools and districts. Grades are based on student achievement, student growth, student participation in testing, and other academic measures. COVID - 19 pandemic disruptions continue to be reflected in 2021 - 2022 accountability data, particularly growth data.

### Math

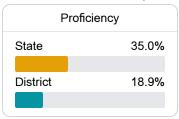
Measurements of student performance on the statewide math assessment.



#### **English**

Measurements of student performance on the statewide English language arts (ELA) assessment.

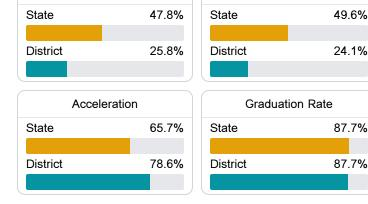
Science Proficiency



**US History Proficiency** 

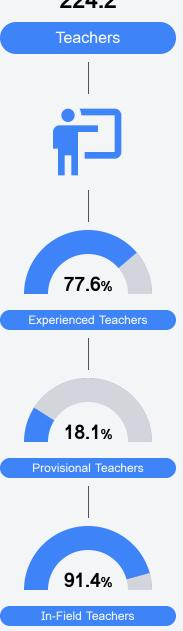
#### Other Measures

Other measurements of student performance that factor into the accountability grade.





224.2



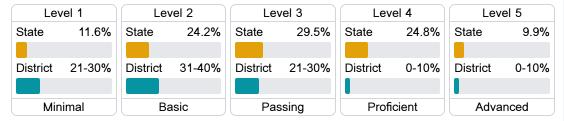


### **Detailed Assessment and Other Data**

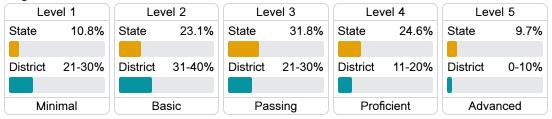
#### Student Performance

The following information shows each level of student performance on statewide assessments.

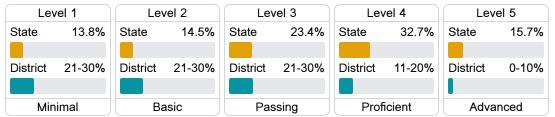
#### Math



#### **English**



#### Science



## Student Assessment Participation



## Discipline



<sup>\*</sup> Source: 2017-2018 Civil Rights Data Collection

# Other Data



Chronic Absenteeism



\$13,018.48

Per-Pupil Expenditure



69.4%

Post-Secondary Enrollment



67.5%

Advanced Course Participation

